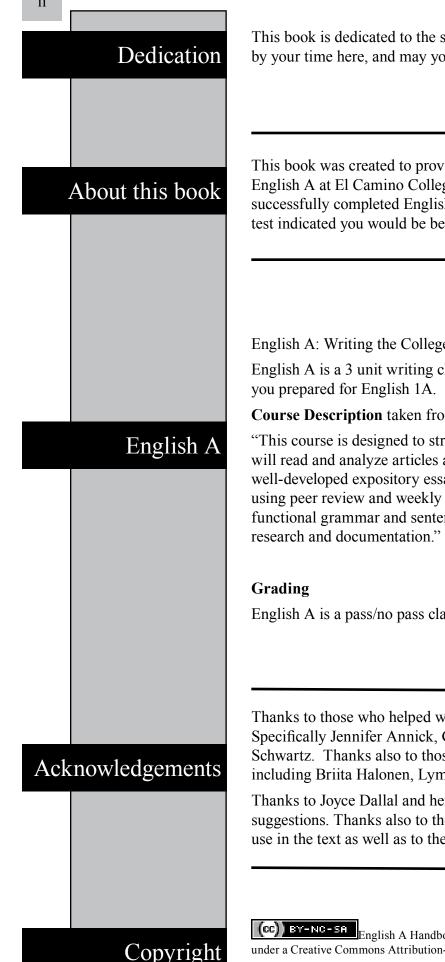


El Camino College Humanities Bruce Peppard and Stephanie Schwartz



This book is dedicated to the students of El Camino. May you be enriched by your time here, and may you accomplish much in life.

This book was created to provide you with an inexpensive guide to English A at El Camino College. You are in English A either because you successfully completed English B or because the score on your placement test indicated you would be best served in English A.

English A: Writing the College Essay

English A is a 3 unit writing class that aims to improve your writing and get

Course Description taken from the El Camino course catalogue:

"This course is designed to strengthen college-level writing skills. Students will read and analyze articles and essays and will practice writing coherent, well-developed expository essays. Students will revise their writing using peer review and weekly one-on-one tutorials. Students will review functional grammar and sentence skills and be introduced to techniques of

English A is a pass/no pass class.

Thanks to those who helped write this book as well as its precursor. Specifically Jennifer Annick, Gene Armao, Sara Blake, and Stephanie Schwartz. Thanks also to those who have helped edit and amend the text, including Briita Halonen, Lyman Hong, and Scott Kushigemachi.

Thanks to Joyce Dallal and her graphic design students who gave me many suggestions. Thanks also to the students who have submitted their essays for use in the text as well as to their instructors for encouraging them to do so.

NG-58 English A Handbook by Bruce Peppard & Stephanie Schwartz is licensed under a Creative Commons Attribution-NonCommercial-ShareAlike 3.0 United States License.

#### Contents

Implementing Strategies for Success 1				
The Writing Process				
Drafting15				
Revising and Editing16				
Proofreading16				
The Stand-Alone Paragraph 18				
The Summary				
The Essay				
Breakdown of Essay Parts 24				
Narration				
Description				
Comparison/Contrast				
Persuasion				
Literary Analysis				
Understanding Grammar 48				
Verbs				
Sentence Parts				
Nouns				
Pronouns				
Prepositions 59				
Clauses and Phrases				
Combining Clauses				
Writing Clearly66				
Fragments				
Run-on				
Comma Splice				
Pronoun-Antecedent74				
Pronoun Reference				
Misplaced Modifier				
Dangling Modifier				
Subject/Verb Agreement 82				
Common Word Errors85				
Mechanics & Punctuation 87				
Italics Versus Quotations 88				
Commas 89				
Apostrophes				
Contractions				
Other Apostrophe Uses 94 Colons				
Semi-colons				
Ellipses				
Exclamations				
Hyphens 98				
Dashes				
Brackets				
Parentheses				
MLA Documentation 100				
In-text Citations101 Works Cited105				
Appendix A: Transition				
Words 111				

Appendix B: Sentence
Combining112
Appendix C: Active Verb
List113
Appendix D: Editing and
Proofreading Checklists114

# Implementing Strategies for Success

Set Goals

Know Syllabus

Acquire Materials

Organize Academic Life

Practice Classroom Etiquette

Listen and Take Quality Notes

**Employ Reading Strategies** 

Get Help

# Overview

This section provides practical advice intended to better ensure your success in English A and beyond.

### Set Goals

It's a good idea to identify and set short, mid, and long term goals for this class and all your other classes. When setting goals, be realistic, be as specific as possible, and be diligent about tracking your progress.

Goal examples

Short Term (poorly worded): to get a good grade on my next essay. (good grade is too vague)

Short Term (better worded): to get at least a B+ on my next essay.

Mid Term: to complete this class with at least a B average.

Long Term: to transfer to a four year school within three years.

Record your goals somewhere you'll see them such as the screensaver of your phone. Review them often and work to make them a reality.

When you finish a goal, create a new one.

Exercise

Omplete the following on a separate piece of paper. Be sure that your goals are specific and can be measured.

A. Long-Term Academic Goal

My academic goal is to . . .

B. Mid-Term Academic Goal

I will complete the following courses as soon as possible . . .

C. Short-Term Academic Goal

The 3 goals I have for this semester are . . .

D. Action Plan

Write down three specific actions you could take toward achieving

a goal from item C.

(CC)) BY-NC-SA

2

English A Handbook by Bruce Peppard & Stephanie Schwartz is licensed under a Creative Commons Attributionmmercial-ShareAlike 3.0 United States License.

# **Strategies for Success**

### Know Thy Syllabus

A t the beginning of the semester, your instructor will provide you with a syllabus in either print or electronic form. The syllabus, essentially an outline of the course, is filled with important information such as:

Instructor contact and course material information

Course objectives for student learning

Instructor and college policies

Information about assignments and grading

A daily or weekly course schedule with important due dates

Keep the syllabus handy and refer to it often.

You are responsible for meeting the requirements and completing the assignments indicated on the syllabus (even if you miss a class).

### Acquire Materials

 $\mathbf{B}^{e}$  sure to purchase the required classroom materials indicated in the syllabus right away.

It's not a good idea to start a semester behind schedule.

Always save your bookstore receipts in case you get the wrong text.

If money is tight, ask your instructor if there are any options such as a book on reserve at the library.

### Organize Your Academic Life

K eeping track of assignment due dates is imperative in college.

Performing well in your classes depends upon having assignments in on time. The best way to stay on top of assignments is to have a weekly and monthly planner.

Place all assignment due dates into the monthly planner. In addition, add your work hours and family commitments if applicable. A traditional print calendar will do as will any number of homework organizer apps for phones, tablets, and PCs.

Google Calendar is a free program (must have a Gmail account or Google+ account—both of which are free) that allows you to put all your assignments, due dates, and time commitments on one calendar. You may opt to print daily/weekly planners like the ones found at www.vertex42.com. Keep all handouts, writings (drafts and final), quizzes, and homework assignments in specific folders for easy future reference.

Put a date on everything.

**Time Management** Give yourself ample time to complete assignments. When planning your calendar, be sure to identify when you will work on school assignments as well as your other activities such as work.

If you know you have something planned for the weekend before an essay is due, make time to work on the essay before the weekend.

### Practice Classroom Etiquette

**Behavior** This one is pretty simple. Be polite and respectful of others in the classroom. You're all in this together, so you may as well be supportive of one another. Be sure to listen when your instructor speaks. Also, look at your syllabus for any pet peeves your instructor might have. For example, an instructor may have an issue with eating, texting, and/or excessive talking in class.

**Participation** is much more than simply showing up for class. It includes actively engaging in class discussions, volunteering, asking questions, and working with other students to complete tasks. Students who are actively engaged in the classroom are more likely to remember more course material and are more likely to do better in the class.

Attendance Poor attendance disrupts the potential success of too many students. Attend class regularly—ideally, every time the class meets. Don't schedule other activities like work and doctor/dentist appointments during class time. In the unlikely event that you do have to miss a class, be sure to arrive prepared for the following class.

**Assignments** Be sure to meet the deadline for all assignments. Even missing one major assignment can have a tremendous negative impact on your grade. Homework, too, should not be neglected, as the homework is intended to strengthen your skills in a particular area of the writing process.

# Strategies for Success

### Listen and Take Quality Notes

Listen carefully to your instructor. Get interested in the subject and ask appropriate questions to ensure you understand the material correctly. In addition, ask yourself questions like

"What is the point of this lecture?"

"What is being asked of me?"

"How can I incorporate the lesson of this lecture into my next writing assignment?"

Above all, take notes.

Consider using the Cornell note taking system.

After Class put note cues in this column (based on your notes to the right)

Main ideas Questions Study Prompts During Class Take Class Notes Here

Use precise language Create your own shorthand Use abbreviations Make lists

After class, summarize your notes in this area for easy review of material.

Remember to review your notes on a regular basis.

Write in this book! Write notes in these margins and highlight important concepts as you read.

### **Employ Reading Strategies**

#### **D**review the Book

Note the author and time period of the book.

Read the title of the book or chapter.

Read the overview of the chapter if there is one.

Read any questions or essay prompt your instructor may have handed out. Write down questions you may have about the book.

#### As You Read

Annotate (take notes) in your book. Write down key points in the margins.

Underline or highlight passages you find particularly important to understanding the work

Pay attention to any themes you find (a reoccurring event or symbol). For example you may notice the reading contains a lot of people falling in and out of relationships. This is a theme.

Write down questions you have as you read.

For example, for a newspaper article: ask yourself,

"What is the main idea?"

"What specific points support the main idea?"

"Could there be viewpoints different from article?"

Differentiate between relevant and irrelevant information.

Make inferences about the piece you are reading.

Predict what will come next in your reading or what will happen to the characters.

#### After You Have Read

Summarize the work

Come up with a list of questions you have about the author or one of the characters

Write down a few things you didn't understand about the reading and share with your class.

# **Strategies for Success**

### Get Help

#### **From Your Instructor**

As the semester progresses, your instructor will become more familiar with your writing. Ask your instructor for input when you are struggling with a writing assignment or simply want to improve what you have. Don't be shy about asking for help. If there isn't time to during class, consider talking to your instructor during her/his office hours. (Note: not all instructors have office hours. Refer to your syllabus for details.)

#### **From Your Counselors**

**Educational Planning** – Make an appointment with a counselor to map out your educational plan. Then you'll know what classes to take each semester to fulfill your goals for a certificate, a degree, and/or transfer. Don't waste time taking classes you don't need, and make sure you've completed any basic skills and pre-collegiate courses you need to take before you enroll in college-level classes and find yourself having trouble.

**Career Planning** – The Career Center can help you decide on a career that fits your personality and interests as well as your educational goals. The center offers a variety of services from on-line assessments to individual career counseling appointments.

**Transfer Center** – The Transfer Center will help you make a smooth transition from El Camino College to a four year college or university. Counselors will help you decide on colleges and universities where you can find the programs that interest you and that match your personality, your finances, and your GPA. You can drop in and speak to a transfer specialist at any time.

All Counseling Services are located in the Student Services Center.

#### **From Other Sources**

**Writing Center** (Hum 122)– get help with writing assignments for all classes, get help with grammar, use computers to print assignments and do research on the Internet.

**Learning Resource Center** (2nd Floor of the Library)– get help with all subjects from trained tutors

**Math Study Center** (MCS 106) – get help with math homework from trained tutors

**Health** – Get free and low cost services at the Health Center (next to the pool), including medical, chiropractic services, and psychological services, testing for STD, HIV, pregnancy workshops on managing anxiety, anger, and depression.

**Financial Aid and Scholarships** – get help with the high cost of courses and books by applying for financial aid and scholarships online and in-person through the Financial Aid Office (SSVC 215).

**Computer Labs** – take advantage of over 33 computer labs on campus for writing papers, studying language, working on art projects, and more. You'll need a Student ID to use most computers. To write papers, research on the Internet, and print essays for English A, here are two labs you might use:

> Library Media Tech Center (LMTC) – East Library Basement Writing Center (Hum 122)

For a detailed list of resources go to http://www.elcamino.edu/faculty/bpeppard/english-b-textbook/Directory%20of%20Services.html

The Writing Process

The Stand-Alone Paragraph

The Essay

Essay Genres

# The Writing Process

One concept every student should fully embrace: writing is a process Before diving into the essay, there is one concept every student should fully embrace: writing is a process. A process is a series of actions aimed at an end result.

The series of actions for writing your essays are

planning drafting editing and revising proofreading. The end result is each graded essay throughout the class.

Writing an essay can be likened to playing an instrument. People don't usually walk up to an instrument they have never played and start playing beautiful music on it. Instead, they typically have to spend some time getting to know the parts of the instrument and how it is played. In addition, they have to practice--a lot. So, too, with writing. This chapter outlines the process involved to writing well.

Stick to the process addressed in the pages that follow, and your writing will likely improve greatly throughout the semester.

## Planning

Before you begin writing your essay, you should plan out what you want to convey about the topic as well as what specific points and details you want to include.

The best place to begin is with your instructor's essay prompt. Most likely, your instructor will indicate what kind of essay you should write. For example, you may be asked to write a persuasive essay or a narrative essay.

In addition, the prompt will also include subject choices, length requirements, due dates, and other helpful information.

Talking with a tutor in the writing center (Humanities 122) will also prove useful for the planning stage.

Generating ideas before you write your essay is a great idea. To generate ideas, use one of the following prewriting techniques.

# The Writing Process

### Prewriting Techniques

Prewriting techniques are tools you use to help you come up with a topic to write about or to collect your thoughts on a topic you've already chosen.

Use prewriting techniques when you're not yet sure exactly what you want to write about, when you feel you are experiencing writer's block, or whenever you find you need a fresh approach to collecting your thoughts.

Although five prewriting techniques are identified in this chapter, you may find some more useful than others. Find one that you like and use it whenever you need it.

### Freewriting

Freewriting is writing non-stop for a set period of time. When you freewrite, don't worry about grammar or spelling or organization. The key is to write down whatever comes into your mind. It's amazing how much you can write in five minutes.

Why it works: When you write down whatever comes to mind, you free yourself from obstacles you normally encounter when you write.

Putting it to use: On a separate piece of paper, freewrite for five minutes on the topic of your next essay or on the topic of reality television.

### Brainstorming (A.K.A Listing)

Brainstorming is simply making a list of ideas that come to mind. When you brainstorm, write short one or two word answers rather than complete sentences. As with freewriting, don't worry about spelling or organization.

Why it works: Letting your mind quickly jump from one thought to another allows you to overcome obstacles you normally encounter when you write.

Putting it to Use: On a separate piece of paper, make a list of what comes to mind on your next essay's topic or on the topic of education.

### Questioning

When you have a general topic in mind, get ideas about the topic by answering the questions *who*, *what*, *where*, and *why*.

Why it works: This technique allows you to approach your topic from different perspectives.

Suppose your instructor wants you to write an essay arguing for or against requiring school uniforms in high school. There's no need to panic. Begin asking questions about the topic. Why do school officials want uniforms? What are the advantages and disadvantages of uniforms? How much will the uniforms cost? What about students' freedom to wear what they want?

Answering these questions will likely lead you to a better understanding of the topic and will likely lead you to a more focused topic.

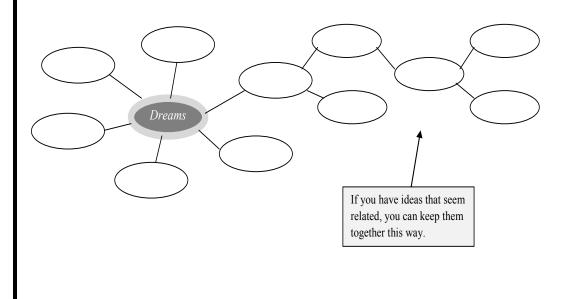
Putting it to use: On a separate piece of paper, ask at least five *who*, *what*, *where*, and *why* questions on the topic of your next essay or on how technology affects our lives (positively or negatively). Then, try to answer your questions.

### Clustering (A.K.A. Branching, Webbing)

Place a topic in the center of a blank page. As ideas come to mind, attach them to your original idea. As more thoughts come to you, add them to your growing cluster.

Why it works: This method helps you visualize how ideas might be grouped together.

Putting it to use: On a separate piece of paper create a diagram similar to the one below on your next essay topic or fill in the empty ovals below with what comes to mind when you think of "dreams."




# The Writing Process

### Outlining

Outlining is a way of organizing your ideas in a more formal way than the other prewriting techniques. Generally, when you finish an outline, you have an excellent idea about the direction of your essay and how it will be organized..

Why it works: This helps students who like to know where their essay is going before they begin writing.

Putting it to use: Use the model outlines below as guides to create an outline for a topic your instructor gives you.



On the following page is a more detailed outline provided by Professor Hong.

### Sample Outline

#### Provided by Professor Hong

Outlining the Argumentation/Persuasive Essay – An Example

- I. Introduction and Thesis
  - A. Relevant background or context for your controversial issue
  - B. Your argumentative claim
    - 1. For example, "We should move from a system of student evaluation based grades to one based on written evaluations of student progress."
  - C. Plan of development
    - 1. What are the primary reasons for supporting your position
    - 2. What opposing arguments/reasons are you going to rebut or refute?
- II. Topic Sentence / Main Idea #1 (E. g., "Students receive more accurate and useful feedback in written evaluations.")
   A. Supporting Point #1 (E.g., "Written evaluations provide students with clear explanation of strengths and
  - Supporting Point #1 (E.g., "Written evaluations provide students with clear explanation of strengths and weaknesses")
    - 1. Examples / Explanation
  - B. Supporting Point 2 (E.g., "Written evaluatins provide students with clear directions for improvement.")
     1. Examples / Explanation
  - C. Supporting Point 3
    - 1. Examples / Explanation
- III. Topic Sentence / Main Idea #2
  - A. Supporting Point 1
    - 1. Examples / Explanation
  - B. Supporting Point 2
    - 1. Examples / Explanation
  - C. Supporting Point 3
    - 1. Examples / Explanation
- IV. Topic Sentence / Main Idea #3\*
  - A. Supporting Point 1
    - 1. Examples / Explanation
  - B. Supporting Point 2 Refutation of opposing View
    - 1. Explain / Introduce opposing view
      - a) Concede validity of opposing view if necessary
      - b) Evidence contradiction opposing view
      - c) Evidence that allows you to propose an alternative and better solution to opposing view
      - d) Argue that opposing viewpoint does not invalidate your larger claim
- V. Conclusion
  - A. Restate the controversial issue and your position.
  - B. Concisely summarize the arguments that support your position.
  - C. Warn the readers of the consequences of not adopting your position, or explain how the community will benefit from adopting your position.

\* Please Note: You may use more than one of your body/supporting paragraphs to refute or accommodate an opposing view.

#### Final Thought on Planning

Once you have used one of these prewriting techniques to collect your thoughts on your essay, you may start writing your first draft. Keep in mind that you may come back to these techniques to help you throughout the writing process.

# The Writing Process

### Drafting

Simply put, drafting is writing the essay. There are many different approaches students take when writing their essays. Some prefer to write everything out by hand first. Author John Updike took this approach in his writing. Others prefer to type everything directly into a computer. Author Isaac Asimov took this approach in his writing.

Some students like to work in a linear fashion moving from the introduction straight through to the conclusion. Others prefer working on chunks of the essay at a time and piecing those chunks together later. Ultimately, whichever drafting approach works for you is the right one.

Regardless of how you approach drafting, you should keep a few things in mind as you write.

Have an idea of where your essay is going. (What you are trying to prove/show?)

Know the parts of the essay and how they work together.

Make improvements as you write and later when you re-write. (Instructors encourage you to consider changes.)

Understand that instructors fully expect your first draft (sometimes called a "rough draft") to be your best work. Even though it is your first draft, you should edit, revise, and proofread your work before submitting it.

"Even though it is your first draft, you should edit, revise, and proofread your work before submitting it."

### **Revising and Editing**

The revising and editing process is when your essay gets refined. It is during this step that you consider the changes you wish to make to your first draft. It's important to look critically at your own work.

Things to consider when revising and editing include making sure your

title is creative and relevant to the essay as a whole

thesis is clearly stated

introductory paragraph has enough background information

topic sentences for each body paragraph relate directly to the thesis

evidence to support each topic sentence is ample and convincing

body paragraphs are completely necessary

body paragraphs are logically organized

tone is consistent throughout

word choice appropriate to your audience

transition words and phrases are appropriately used

essay follows a logical order

sentences are concise (mot juste)

concluding paragraph adequately sums up your essay

Don't be shy when assessing your work. Sometimes whole paragraphs need to be discarded because they stray slightly from the topic. Other times, whole paragraphs need to be added to support the claim(s) put forward in your thesis.

When you finish making all your changes, have someone read it. It often helps to get someone else's perspective. Make any further changes you deem necessary.

Even though you feel you're ready to turn in your essay, you still have to proofread your work. A revising/editing checklist is provided on the following page.

## Proofreading

Proofreading is completing a final check of your essay before you turn it in. It's primarily checking for errors in punctuation, spelling, verb use, and proper MLA format. A proofreading checklist is provided on the following page.

Please remember this important step.

### It's important to look critically at your own work.

# The Writing Process

### **Revising and Editing Checklist**

- □ I have given my essay a creative title.
- □ My thesis has a clear subject and a clear opinion about that subject.
- D My intro paragraph has enough background information.
- □ I have several body paragraphs that support my thesis.
- $\square$  Each body paragraph has a topic sentence that relates directly to my thesis.
- I have ample details in each body paragraph that help prove the topic sentence.
- All of my sentences in each body paragraph relate directly to the topic sentence.
- □ My sentences are concise.
- I have used a consistent tone throughout the essay
- □ My word choice is appropriate to my audience
- □ My essay follows a logical order
- □ I have used transition words where appropriate throughout my essay.
- □ I have a concluding paragraph that sums up my essay.

### **Proofreading Checklist**

- □ I have used the spell and grammar check feature on my computer.
- □ I have also checked for spelling and grammar errors on my own.
- □ I have spelled out words rather than abbreviated them.
- □ I have made sure my subjects and verbs agree in number.
- □ I have corrected any commonly confused words (their/there/they're).
- □ I have checked for run-ons, comma-splices, and fragments.
- □ I have checked for proper capitalization.
- □ I have checked for other punctuation errors.
- □ I have followed MLA format.
- This essay represents my best writing.

# The Stand-Alone Paragraph

# Overview

Throughout college you will primarily write three basic types of paragraphs. They are the introductory paragraph, the body paragraph, and the concluding paragraph.

At times you may be asked to write a paragraph that stands on its own without the aid of other paragraphs. This stand-alone paragraph most resembles a body paragraph and is often assigned in English A prior to your first essay assignment.

(Note: some instructors call the stand-alone paragraph a "paragraph essay.")

Think of a paragraph as organized sentences that work together to prove a main idea. **Everything** in the paragraph should relate directly to the main idea.

### Paragraph Parts

#### Title

It's a good idea to come up with a creative title for your paragraph Avoid paragraph titles like "Paragraph 1" or "Narration Paragraph"

#### **Topic Sentence**

Identifies the subject of the paragraph (what the paragraph is about) Contains the controlling idea of the subject (your opinion about the subject) Is general enough to cover all the ideas in the paragraph Is specific enough for the subject to be thoroughly covered in one paragraph

Although the topic sentence may be placed in several different places in your paragraph, instructors tend to be picky about where they want it. It will save you tremendous headache if you find out your instructor's preferences before you write.

#### **Supporting Sentences**

Each supporting sentence tells the readers something about the subject of the paragraph. Furthermore, the supporting sentences help convince the reader of your overall opinion about your subject.

#### **Examples/Proof**

For each supporting sentence, you will need to provide specific evidence to

# The Stand-Alone Paragraph

support your opinion. Always have more than one piece of evidence for each supporting point.

#### **Transition Words**

Transition words are used to move smoothly from one supporting point to another. They are also used to move from one example to another. Variety is the key for transition words. Examples include "in addition," "furthermore," and "next."

#### **Concluding Sentence**

The concluding sentence, like your topic sentence, leaves the reader with an overall impression of the paragraph's subject.

#### **Other Paragraph Essentials**

#### Organization

Sentences shouldn't be randomly thrown into a paragraph. Each sentence should be placed carefully within the paragraph. Because the way you organize your paragraph will be determined by the type of paragraph you are writing (narrative, descriptive, etc,), proper organization will be addressed in each paragraph chapter.

#### Format

Type your work Indent the first line of your paragraph five spaces Set the line spacing to double Use one inch margins Use Times New Roman, twelve point font Create a four line heading including student name, instructor name, class, and date



Wendy Storm Instructor Mai Tripp English A 5 April 2013

Riding the Storm

During my cross country bicycle journey, weather proved to be a difficult obstacle to overcome. The first element I encountered was extreme cold. During a particularly long climb in Washington, I rode past a twelve foot high glacier that foreshadowed what was to come. The weather got increasingly colder as I rode higher and higher in elevation. Luckily, I was able to descend to more reasonable temperatures before I had to stop for the night. The next day, however, I rode to the pass at the top of Going to the Sun Highway. Snow blanketed the pass despite it being mid-June. If not for the warm fire at the visitor's center, I don't know if I could have made it to my next destination. Another element I encountered on the trek was hail. As I rode a particularly boring part of North Dakota, a strong wind picked up. The wind would have been bearable if it wasn't accompanied by hail. The wind whipped the hail into my back as I pedaled as fast as I could. It was really painful. A final element I dealt with was extreme heat. Parts of North Dakota were so hot I was constantly dehydrated despite drinking large quanties of water. In Milwaukee I encountered the most severe heat of the trip. Around noon I decided to find shade for a few hours and continue my ride during the slightly cooler evening. Although I loved the experience of bicycling across the U.S., I wish I had been prepared for inclement weather.

#### Exercise 2

Use the sample paragraph to answer the following prompts on a separate paper.

- 1. What is the subject of the paragraph?
- 2. What is the author's opinion about the subject?
- 3. Identify at least three transitions the author uses.
- 4. Identify where you would like to see more detail added.



#### Exercise 1

Draw lines to connect the sentence parts above to their matching sentences in the paragraph.

# The Summary

A nother type of stand-alone paragraph you may get asked to write from time to time is a summary.

To summarize is to condense a speech or text down to its main points.

To be able to summarize succinctly is a great skill that will come in handy when you write research papers.

Steps to writing a summary (adapted from Scott Kushigemachi):

- 1. Read the original text thoroughly and thoughtfully.
- 2. Name the **author** and the **title** of the text.
- 3. Identify the author's **main point**, but do so **in your own words**. Be careful to avoid adding your own opinions because a summary is about the author's point of view.
- 4. Paraphrase the most important details **without looking at the original.** (A summary usually doesn't contain direct quotations.)
- 5. Include transition phrases to help the summary flow smoothly.
- 6. Limit yourself to a paragraph of **5-6 sentences**.
- 7. When you've completed a working draft, **make any changes** after considering the following questions:
  - Is the summary accurate and fair? That is, would the author agree with the summary?
  - If exact wording is used, are quotation marks properly used?
  - Did I use my own sentence structure? (Avoid simply copying the original sentences and changing a few words.)

The following is a poor example of a summary of Malcom X's "Learning to Read" (contributed by Scott Kushigemachi):

Malcolm X learns to read in prison. Basically, he copied pages out of the dictionary. He taught himself, and it involved a lot of hard work. He wanted to write letters. Bimbi was a reason he wanted to read, and Elijah Muhammad was too. By the end, he is very educated and knowledgeable. 21

The following is an example of a good summary of Isaac Asimov's "What Is Intelligence Anyway?"

Munira Alshehabi Professor Kushigemachi English A 12 December 2012

In "What Is Intelligence Anyway?" by Isaac Asimov, the author begins to realize that there are other forms of intelligence that surround him. One of the types of intelligence that he discovers is his own intelligence. For example, he notices that he scores higher than the others in his tests; one being the military test that was taken at the military base. He discovers that he is a highly intellectual being. Another type of intelligence that he discovers is when he has to repair his car. He sends his car to the auto repairman, and that is when he notices that he has a different type of intelligence than the repairman. Asimov is more educated, while the repairman is educated in mechanics. This causes Asimov to deduce that there are various types of intelligence and not just one.

#### Exercise 1

Looking at the poor example given on the previous page, identify why it is considered weak. Even if you haven't read "Learning to Read" by Malcolm X, you should be able to find a few flaws.

Looking at the good example above, identify why it is considered good.

#### Exercise 2

Write a summary of this chapter. Be sure to follow the steps outlined on the previous page.

# The Essay

The Essay

n essay is an organized group of paragraphs that work together to prove a main idea.

For the purpose of English A, an essay should be about five paragraphs unless otherwise indicated by your instructor.

Loney 1

Bill Loney Professor Joe Klein English A 31 February 2015

Laughing Out Loud: The Comedy Team of the Marx Brothers

Laughing out loud during a movie is something I rarely do. It's not that I don't find things funny; it's just that things aren't usually laugh-out-loud funny. However, an exception is whenever I watch an old Marx Brothers' movie. The Marx Brothers, who made movies in the first half of the twentieth century, make me laugh every single time. Although there have been many funny comedy teams, the Marx Brothers (Groucho, Chico, and Harpo) remain the best. Part of what made them so good is they could perform well in different mediums, they had great wit, and they established well-developed, hilarious characters.

The Marx Brothers were extremely talented because they could perform equally well across mediums. They began their career on stage in what was called Vaudeville. Surprisingly, they were initially a song and music act. They could sing and play instruments well. Eventually, they gravitated to comedy. Their brand of comedy played well on Broadway, in film, and on the radio. They had Broadway hits like *I'll Say She Is* and *The Cocoanuts*. They even had their own radio show. Additionally, they made twelve movies including my favorites *Duck Soup, Animal Crackers*, and *A Night at the Opera*. To be able to perform well in so many different areas shows what great talent they were.

When it came to wit, these guys could deliver. An example of a particularly witty line is, "Those are my principles, and if you don't like them... well, I have others." The line is so clever because if the speaker is willing to change his principles, then he doesn't really have strong principles to begin with. It is lines like that keep audiences laughing. In addition to clever lines, the brothers were also skilled in delivering snide remarks and insults, many of which went unnoticed by the recipients. For example, Groucho once commented to a woman, "I never forget a face, but in your case I'll be glad to make an exception." The insults go on seemingly non-stop. The kind of witty

MLA Heading

Intro Paragraph

Body Paragraph 1

Body Paragraph 2

banter that is found throughout their movies is one reason the brothers were so good at their art.

The characters they created were well-developed and added to their comedy. Groucho, perhaps the most famous brother, had a ridiculous looking greasepaint moustache, had over-exaggerated eyebrows, walked with a stoop, and smoked a cigar. The absurdity of his appearance and walk is funny by itself. Chico, on the other hand, didn't look too absurd, but he did have a unique trait—his accent. Chico mastered a fake Italian accent, which resulted in his mispronouncing many words for comedic effect. Harpo took on a few distinct traits. He wore a wiry red wig and acted a bit like a clown. His character could not speak, so he used a horn to make noises. His lack of speech forced Harpo to use his facial expressions to make people laugh. The Marx Brothers' characterizations became an essential part of their comedy.

It may be surprising to some that movies made during the 20s, 30s, and early 40s could still be appealing to audiences today. But there is something refreshing about those movies. Perhaps it is the talent and versatility of the Marx brothers that draw audiences into their world. Or perhaps what attract audiences are the witty lines delivered in every scene and the memorable characters that become amusingly familiar. Ultimately, it is likely the combination of all these things that make the Marx Brothers' films so great and so downright funny.

### Breakdown of Essay Parts

#### **MLA Heading**

Use the example in the model essay as a guide to create your heading. This section is double spaced as is the entire essay.

#### **Introductory Paragraph**

An introductory paragraph is the springboard for your entire essay. After reading your introductory paragraph, a reader should have a clear grasp of exactly where your essay is heading. There are a few key parts to an introductory paragraph: a hook, some background information on your subject, and a thesis statement.

**Hook**: a sentence or two that grabs the reader's attention. Be careful with your hook, as it is easy to get carried away. Instructors often have preferences for the kinds of hooks students use. For example, some instructors insist students do not ask questions in their opening paragraphs, while others are fine with such questions.

**Background Information:** a few sentences that tell the reader a little something about your subject.

Thesis statement: a sentence that introduces the reader to your topic

#### Body Paragraph 3

#### Conclusion ¶

#### as well as your opinion about the topic. Your thesis may also contain the major subdivisions of your essay. While it is true that your thesis statement can be anywhere in your opening paragraph, some instructors prefer it in a certain place.

Two types of thesis statements

**Open**: An open thesis statement does not state the specific areas the author will elaborate on in the body paragraphs.

The Essav

Example: Of all the comedic teams who have been in film, the Marx Brothers remain the best for a variety of reasons. (This thesis could also end after the word "best.")

**Closed:** A closed thesis statement identifies the specific areas the author will elaborate on in the body paragraphs.

Example: Part of what made the Marx Brothers so good is they could perform well in different mediums, they had great wit, and they established well-developed, hilarious characters.

(Many instructors have a preference for a particular type of thesis, so be sure to ask.)

#### Some final advice on introductory paragraphs

Avoid making announcements such as, "I am going to write about. . ." or "In this essay I will. . ." Instead, it is best to simply dive into your topic and get to the point.

Ask your instructor where she or he would like you to put your thesis.

#### **Sample Introductory Paragraph**

Laughing out loud during a movie is something I rarely do. It's not that I don't find things funny; it's just that things aren't usually laugh-out-loud funny. However, an exception is whenever I watch an old Marx Brothers' movie. The Marx Brothers, who made movies in the first half of the twentieth century, make me laugh every single time. Although there have been many funny comedy teams throughout the years, the Marx Brothers (Groucho, Chico, and Harpo) remain the best. Part of what made them so good is they could perform well in different mediums, they had great wit, and they established well-developed, hilarious characters.

#### **Body Paragraph**

The basic definition of a body paragraph is a group of sentences that revolve around a central idea that in turn tries to prove some part of the essay's thesis. The body paragraph is a lot like the stand-alone paragraph you have been writing all semester.

There are a few key parts to the body paragraph: the topic sentence, supporting sentences, and a conclusion.

**Topic Sentence**: a sentence that introduces your reader to the subject of the paragraph as well as your opinion about the subject. The topic sentence should relate directly to your thesis statement.

A good topic sentence:

is a complete sentence

contains the main idea of the paragraph

is general enough to cover all the ideas put forth in the paragraph

is specific enough for the subject to be adequately covered in one paragraph

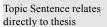
The topic sentence may be placed in different places in your paragraph, but many instructors want it as the first sentence of your paragraph. Be sure to find out your instructor's preference.

**Supporting Sentences**: sentences that set out to prove your topic sentence. These sentences are always followed by reasons, examples, facts, statistics, and other proof.

Conclusion: a sentence that sums up the paragraph.

#### Sample Body Paragraph

The characters they created were well-developed and added to their comedy. Groucho, perhaps the most famous brother, had a ridiculous looking greasepaint moustache, had over-exaggerated eyebrows, walked with a stoop, and smoked a cigar. The absurdity of his appearance and walk is funny by itself. Chico, on the other hand, didn't look too absurd, but he did have a unique trait—his accent. Chico mastered a fake Italian accent, which resulted in his mispronouncing many words for comedic effect. Harpo took on a few distinct traits. He wore a wiry red wig and acted a bit like a clown. His character could not speak, so he used a horn to make noises. His lack of speech forced Harpo to use his facial expressions to make people laugh. The Marx Brothers' characterizations became an essential part of their comedy.



Supporting sentences help prove the topic sentence. Paragraph explains what made each character unique.

Conclusion sums up the paragraph.

#### **Concluding Paragraph**

A concluding paragraph is important in an essay because it gives the reader a sense of closure. Ideally, the concluding paragraph strengthens the ideas you put forth in your essay. This paragraph should not be casually tagged onto your essay. Rather, it should flow logically from the preceding paragraphs. In the concluding paragraph, you should summarize the main ideas you presented in your essay.

The Essav

When it comes to concluding paragraphs, you should avoid:

announcing it is the end with expressions such as the now common "in conclusion"

introducing completely new information (Too often, this tactic leaves the reader wishing for more information and wishing for closure.)

rewording your introductory paragraph (Readers don't want to read the same general opening paragraph again.)

ending your essay with a quote (It is best to end with your words, as this is your last chance to make a lasting impression on the reader.)

This chapter has outlined the parts that make up the essay.

However, there are different types of essays that will be addressed in the following chapters.

While most essays you write will have some element of persuasion, the specific type of essay identifies the broader purpose of the essay.

# Narration

A narrative essay tells a detailed story usually in chronological (time) order. While the narration essay follows the essay format identified in "The Essay" portion of this book, there are a few narrative-specific concepts to keep in mind as you write your narrative.

#### **Thesis Sentence**

Makes clear that the essay will tell about a specific event Lets the reader know who is telling or narrating the story

#### **Body Paragraphs and their Details**

The body paragraphs provide a great deal of detail. They usually answer the questions:

Who? (the people involved)

What? (the event)

Why? (why the event is important to you)

Where? (the story's location)

When? (the date or time of the story)

#### Organization

The primary organization style for narration is time order (chronological order). Even if you begin your story at the end and backtrack as you write (much like Quentin Tarantino does with *Reservoir Dogs*), you are still adhering to organization based on time.

#### Transitions

Transitions help you maintain and structure your organization. Some common transitions for narration paragraphs are given below:

<b>Time Transitions</b>	
after	eventually
next	meanwhile
later	soon
during	first
immediately	one day
then	suddenly
when	

# Narration

### Model Narration Essay

Contreras 1

Guadalupe Contreras Professor Halonen English A 2 March 2012

Education Hurdle

It was the first day of my fourth grade year. I was accepted into the G.A.T.E. program, gifted and talented education. It made me nervous and shaky because all of my previous years were in normal classes and this class was not only for fourth-graders, but for fifth and sixth- graders too. I walked toward the second to last door in what seemed to be the longest hallway I ever walked in. I finally reached the door after the long walk through that dark empty hallway. I held the cold knob trying to imagine how it was going to be because I really didn't know what to expect. I took a deep breath, calmed my nerves, and stepped into the oversized room. There were no posters or bright colors like I was used to and there certainly was no welcoming greeting from my new teacher, Mrs. Manabat. All she said when I walked through the door was, "Just sit down and be quiet." I examined her as I sat down and waited for the second bell to ring. She was hollow-cheeked and the bags under her eyes were lower than the rims on her glasses. Her hair was an orange/grey color. Her figure was tall and looked like it was about to break. I thought to myself, "She doesn't seem so bad." That is when I really learned that you can't judge a book by its cover. Never did I believe that any teacher would be capable of hindering me from my learning experience, that is, until I was placed in that woman's class.

I began to notice her odd behaviors during the first week of school. She would seem annoyed, making all kinds of smirks and snickers under her breath, at most of the questions that some of the children asked. While reading a passage in class about a musician, Ashely, a petite girl with a faint voice, asked a question about something she did not understand and Mrs. Manabat's only response was, "Are you kidding me?" The small girl, whose face turned red as a cherry, sank into her chair as everyone turned to look at her and then back at my frail, but very harsh, fourth grade teacher. How odd, I thought there was no such thing as a wrong answer. More and more of my classmates started to get the same kind of response all stated in different ways like, "Come on, you should know this," and "Are you really asking me that question?" I began to feel like it was only a matter of time until I got the same treatment. I was almost scared to raise my hand, but there were things I really needed help with so I asked and she answered them for the most part. I really began to worry about the rest of the school year and wondered if it

Contreras 2

would only get worse. They did.

Things progressed as weeks went on in the class. It was not only the lack of answering my questions, but she began to use curse words and physical gestures. Although the words were not exactly the worst of words, they were still definitely nothing that a nine-year-old child should have to be exposed to. One day during activity time, which was when everyone got into groups and worked on projects or studied together, I had to use the restroom so I went up to ask her if I could go. I did not even begin to ask when she put her long skinny hand right in front of my face and told me to wait because she was busy talking on the phone. I felt so dejected that I just went to sit with my group and waited the next hour for our recess to go use the restroom. If I could not even ask for something that simple, I felt like I could not even ask her anything at all. It made me feel like my teachers and being helped whenever I needed it and with her, it was just not the same.

Defeat and helplessness was all I could feel and it started to really take a toll on me and was evident in my grades. Throughout all of my previous years of school, I was always an A student. In her pale blue, gloomy, and depressing class, all I wanted to do was give up. All of the people around me felt the same way, like my best friend when I was young, Neyat. She disliked the class as much as I did because she got the exact same treatment. One time she needed some feedback on a project she made having to do with our hero. She asked Mrs. Manabat if she was heading in the right direction. My sly teacher just laughed and said "Sure, kid." I couldn't ask that unpleasant person any question pertaining to school because those questions were just not good enough for her. I did not want to get the same treatment as all of my friends and classmates so I decided just not to ask and stay quiet. I was giving up. Even though school was always very important to me, I could not see myself getting anything done in that frightening place.

After watching my grades start to plummet I got the courage to tell my parents about what was going on because I was not going to let myself slip just because of a teacher when there are so many other great teachers. Telling them was very difficult for me because I thought they might not believe me since parents do not always believe children when it comes to things like that. I walked to the living room slowly as they watched television and held each other. I stood there with a blank look on my face as I tried to collect myself and find the words to tell them. "What is it sweetie?" said my dad worried with a puzzled look on his face while my mom pulled me into her arms. I stared at them while my knees trembled and my eyes began to water.

# Narration

Section Two

#### Contreras 3

"Please tell us," kept insisting my mom. I took a deep breath and closed my eyes and I let everything that happened to me in that class come out. They believed me and were furious and wanted to take action right then. They took the time to go to my school and demand that I get a different teacher as soon as possible. There was no protest from my principal, Dr. Sims. She felt that if I needed a class change in order to succeed, that I could do that. All of my worries would soon be over and I could just focus on school.

The very next day I was moved into Mr. Mendoza's class and out of Mrs. Manabat's class. I felt free. My new teacher was better than I expected and I was able to fit in right away. No more sad and depressing room. No more having to be looked at with that cold stare. This new classroom was full of life and the environment was something that I really enjoyed. After that, my grades were back to what I was used to. My ability to open my eyes and realize that I did not have to take on such a difficult challenge alone helped me overcome such a significant obstacle. It made me a stronger student and person. I knew from that moment on that if I wanted to succeed, I could never let anyone, not even a teacher, obstruct me from reaching my full potential.

#### Exercise

Use the model narration essay to answer the following prompts.

- 1. List three transition words that indicate time order.
- 2. Choose three details you find helpful in understanding people in the story.
- 3. Is the title adequate for the story? Create an alternative title.
- 4. Is there anywhere you would like to see more detail? If so, where?
- 5. Can you relate to Guadalupe's experience? If so, how?

# Description

The goal of a description essay is to convey an overall impression of a place, person, object, or idea. You're not telling a story in this kind of essay; you're simply describing with enough detail that your audience can imagine what you are describing.

While the description essay follows the essay format identified in "The Essay" portion of this book, there are a few concepts to keep in mind as you write your description essay.

#### Organization

Organization styles for descriptive paragraphs include location (where things are in relation to one another) and order of importance (the paragraph moves from least important to most important).

Explanation and Example	Location
for example	nearby
for instance	above
to illustrate	adjacent to
one example	below, beyond, farther on, opposite to, there
Similarity	
furthermore	
additionally	
and	
in addition	
moreover	
besides that	
in the same way	
also	

#### **Transition Words**

# Description

Mariam 1

### Model Description Essay

Aly Mariam A-Tompkins English A September 27, 2011

### LAX: An Assault on the Senses

Aren't vacations exciting? Packing and setting the alarm a day before already gets me anxious. I lay in bed thinking: What will Hawaii look like? What will there be for me to taste or touch? I wonder if I can actually smell the exotic flowers in the air. Is there traffic like there is in LA? Or is it calm, silent, and peaceful? Before I can even experience all my thoughts, I have to go through LAX airport: the place where all the aspects of my senses get tested first.

LAX airport was crowded and busy even before I entered it. Right when I exited the 105 freeway, I immediately saw the huge LAX sign. Off the sides, I saw the enormous poles that lit up at night. When I first entered terminal one, there were already people in their cars trying to find parking. Buses, taxis, and shuttles were dropping and picking up people, while others were running around trying to find a cart to put their luggage in. Every forty- five seconds, I could see an airplane the size of the Titanic, flying above my head. Inside the terminals were lines for people to check in. In addition to the check-in point, there were conveyor belts, baggage claims, gift shops, and a massive board posting flight schedules. The most overwhelming sight to see was the TSA area. (This is where x-ray scans take place before going into the gates.) Additionally, I saw all types of people waiting for their flights. There were soldiers, business men and women, families with children running and playing around, and I even saw flight attendants. My eyes never rested because of the rate of movement in LAX airport.

There were so many things going on that it was impossible to avoid all the raucous noise that went on inside the terminals. The screeching tires and honking vehicles rang an annoying bell in my ears. But that was nothing compared to the shaking ground and the "rooooooom" from the airplanes taking off. Then there was the intercom voice: "Flight 609, now boarding. Last call, flight 609 now boarding." Somehow, the intercom voice was the most soothing voice because it meant that vacation was getting nearer. On the other hand, crying babies and screaming children were the most disturbing sound that ever encountered my ears. Their mothers were screaming at them, "Matthew! 33

# Writing the College Essay

### Mariam 2

Stop running around!" and some mothers were singing their babies to sleep. On top of that, the dogs jogged around sniffing, and of course, barking at certain luggage. It seemed like peace and quiet ran away to get married and never came back.

Not only were there so many sights to see and so much noise to listen to, the touch and smell changed all around me. I smelled the smoke from vehicles and cigarettes in the hands of air polluters. As people walked by me, their cologne and perfume charged up my nose. However, the aroma of coffee and McDonald's food brought a smile to my face. Besides all the different smells in the air, I was able to feel the coldness from the air conditioner. The chill in the terminals made the handles on the luggage carts cold. Beyond the ghostly chill, the leather seats were smooth but warm from the many bodies that sat on them. However, the experience was not over until I passed the overly crowded lines, which lead to the plane. It was not impossible to feel hot and musty between the people in line.

In retrospect, LAX airport touched all the aspects of my senses. I was able to see so many sights of such vehicles, airplanes, terminals, and people. In addition, I was able to hear screeching tires, honking vehicles, and even families yelling at each other. Moreover, I smelled smoke from machines and humans, and I also got to feel the welcoming chill from the air conditioner. In spite of LAX airport being busy, it was still possible for me to see, hear, smell, and touch every dimension of the airport.

### Exercise

Use the model narration essay to answer the following prompts.

- 1. Identify the subject of the essay.
- 2. What is the author's overall impression of the subject.
- 3. Identify two details that you like and explain why you like them.
- 4. Create an alternative topic sentence for body paragraph one.
- 5. Identify two details that support the topic sentence of body paragraph 3.
- 6. Identify three transition words or phrases.
- 7. Identify a place you've been to that engaged all your senses.

# **Comparison/Contrast**

# Comparison/Contrast

A comparison essay shows similarities between two subjects. A contrast essay shows differences between two subjects. Sometimes an essay in this genre demonstrates both similarities and differences. Generally, students either choose two subjects that are seemingly different and show how similar they really are or they choose two subjects that are seemingly similar and show how different they really are.

### Organization

Generally there are two ways to organize a comparison/contrast essay. Block by block and point by point.

### Block by Block (4 ¶s)

I. Intro ¶ with thesis: The two political candidates are worlds apart in terms of appearance, personality, and policies.

- II. Body ¶ Candidate A
  - A. Appearance
  - B. Personality
  - C. Policies

III. Body ¶

- A. Appearance
- B. Personality
- C. Policies

### IV. Concluding ¶

(alternatively, part II about candidate A could be three separate body paragraphs. So too, part III.

### Point by Point (5 ¶s)

I. Intro ¶ with thesis: The two political candidates are worlds apart in terms of appearance, personality, and policies.

- II. Body ¶
  - A. Candidate A appearance
  - B. Candidate B appearance
- III. Body ¶
  - A. Candidate A personality
  - B. Candidate B personality
- IV. Body ¶
  - A. Candidate A policies
  - B. Candidate B policies

V. Concluding  $\P$ 

35

### Model Comparison/Contrast Essay

Owens 1

Nyla Owens Professor Ansite English A 05 April 2012

### People Who Seem Different can be Similar

There are many people in the limelight who may seem different but in reality have many similarities. The renowned Jackie Robinson made a ground-breaking change in the history of baseball. He was the first African-American to play in the major baseball league. Robinson stood strong through all the racial hatred and let his athletic talent do all the talking. The King of Pop, Michael Jackson, also made a memorable imprint on pop music and its culture. Jackson sold millions of records worldwide, and has inspired generations of pop, soul, and R&B artists with his music style and dance moves. Although Jackie Robinson and Michael Jackson may seem very different, they are alike in numerous ways; including the sacrifices they made, the legacy they left behind, and the respect they have gained in their professional field.

One way Jackie Robinson and Michael Jackson are similar are the many sacrifices they both had to give up to be on top in their professions. Jackie Robinson had to sacrifice his manhood and step outside of his character because of his race. Branch Rickey, the president of the Brooklyn Dodgers at that time, told Robinson, "... for three years he would have to turn the other cheek and silently suffer all the vile things that would come his way" (82). Instead of reacting to the ignorant and hurtful things the other players would do and say to Robinson, he would just have to ignore them and still be the great ballplayer he was. This wasn't an easy task for Jackie Robinson due to the great amount of courage he had. Describing Robinson's character, Larry Schwartz says, "His instinct wasn't to turn the other cheek, but face problems head on. He was more prone to fighting back than holding back" (1). Where there may have been times when Robinson would want to fight back, he had to gain self-control to reply to all the insults and violence with silence. Michael Jackson also had to sacrifice something important to become a successful pop star. Starting at the age of eleven Jackson had no time to be a child and found himself "... so lonely, so confused, so sad. He lost happiness somewhere in his childhood, and spent his life trying to go back there and find it" (1). Throughout his career it is evident that he never got the chance to grow up like a normal child. Everything Jackson wanted

# Comparison/Contrast

Owens 2

to do as a child came to life as he became an adult. Sacrifice is the price one pays to be on top.

The next ways Jackie Robinson and Michael Jackson are alike are the legacy and last impression they left behind. Baseball would not be what it is today without Robinson; although he has passed away, his legacy will live on in baseball forever. "Jackie Robinson had to be bigger than life" (82). Jackie Robinson is more than a human being; he is a hero to all African-Americans who have ever played in the mega baseball league. He is the reason that baseball is such a melting pot today; it is because of him that little African-American boys can now dream to grow up to be a baseball player. In addition to legacy's holding the title The King of Pop is legendary itself. Michael Jackson has truly left his mark on the music and dance business, "The Guinness Book of World Records recognized Jackson as the Most Successful Entertainer of All Time." Jackson left behind a unique style on earth and many artists today take pieces of his work to create their own. Not only did he touch the lives of people in America, but people worldwide admire and look up to Michael Jackson. Both of these men are gone, but their legacy still lives on.

The last way Jackie Robinson and Michael Jackson are the same is the respect they have gained in their professional field. Robinson rightfully gained respect from Blacks but from baseball: "In 1997, baseball dedicated the season to Robinson on the 50th anniversary of his death" (3). Fifty years after Jackie Robinson died, he was getting honored and is still being honored today. He is respected for the changes he made and the color barrier he broke in baseball. All respect is rightfully his because of all the physical and verbal abuse he was exposed to stand up for his people. In comparison, Michael Jackson has respect from many people globally: "... Michael Jackson forever lives on in the hearts of all that love and respect his short time on earth." The music icon was a true entertainer who stole away the hearts of many through his songs. He captivated an audience when he walked on stage with his dance moves, the way he dressed, and his angelic singing voice. Jackson still gets honored today and his talent is something that will never be forgotten. He changed one of a kind music style and his complex dance moves will always be remembered. The lasting effects these men have left upon earth have gained them both a tremendous amount of respect.

All in all, two people who may appear to be complete opposites and have no comparisons can have several things in common. Not only by physical

# Writing the College Essay

### Owens 4

appearance but by things they have accomplished. Jackie Robinson was a strong African-American man who changed history in baseball; whereas Michael Jackson was a very talented artist who changed the music business. Just because the two are in complete different professional fields does not make them not have any similarities.

Owens 5

### Works Cited

- Aaron, Henry. "Jackie Robinson." The Reader's Corner. Ed. Carol Kaner. 2nd Ed. New York: Houghton-Mifflin, 2005. 81-84. Print.
- Ebert, Roger. "The boy who never grew up: Michael Jackson, 1958-2009." Robererber.com. Roger Ebert, 25 June 2005. Web. 4 April 2012
- "Michael Jackson Bio." Michaeljackson.com. Sony Music Entertainment, 2012. Web. 27 March 2012
- Schwartz, Larry. "Jackie Changed Face of Sports." ESPN.com. 18 Sept. 2005. Web.
- Sturgis, Raymond. "Michael Jackson: Gone Too Soon: A Respected Life In Words." Empowering People's Lives with Words. N.p. 2011. Web. 4 April 2012

### Exercise

Use the model essay to respond to the following prompts:

- 1. Identify the subjects of the essay.
- 2. In what ways are the subjects being compared?
- 3. Indicate any details you would like to see added to the essay.
- 4. Identify the overall organization of the essay?
- 5. What MLA requirements are missing?

# Persuasion

# Persuasion

A persuasive essay uses details and examples to sway the reader to agree with the writer's opinion about a subject.

### Organization

Persuasive essays should be organized in a logical manner.

from general to specific from specific to general from least important to most important from most important to least important

### **Transition Words**

### To Continue a Line of Reasoning

in addition

furthermore additionally consequently following this besides that moreover

in the same way also the most important pursuing this further

### on the other hand nevertheless instead in contrast rather alternatively conversely but nonetheless yet however still but another otherwise although though

**To Change Reasoning Direction** 

### Model Persuasion Essay

Galindo 1

Claudia Galindo Professor Peppard English A 1 May2012

The Act of Public Art: Mural Art

Throughout history different movements have played important roles within society and within the art world. These movements have created different styles and forms that have transformed the way art is depicted and captured. In the twentieth century there were social movements within society that created a new sense of representation and establishment. Public

# Writing the College Essay

### Galindo 2

arts—in particular mural art—became quite popular within the Hispanic community. In the early 1970s America was experiencing a strong act of revolutionary progress resulting from the civil rights movement; it was a period of consolidation of new democratic ideals mixed with a radical sense of expression. As a result, artists were exploring new styles and points of views. Social movements like the Chicano movement greatly influenced artists. Mural art became a significant form of communication for the Hispanic community; it acted as a social commentary within the community and as a way to communicate with the non-Hispanic community.

The Chicano movement represented change, equality, and freedom; Mexican Americans wanted to be seen as individuals as well as independent which led to their art being a form of social commentary. In this period there was a lot of discrimination and hatred towards immigrants and Mexican Americans. The Chicano art movement embraced artists who were excited to show their views and beliefs. The Chicano art movement was a period associated with social communication, social protest, and social political subjects. Chicano park in San Diego demonstrates this kind of social protest. After a freeway was constructed in an area residents had long petitioned for use as a park, the residents responded by decorating the freeway with mural art. The subject of the art included Chicano revolutionaries such as Cesar Chavez. These Chicano artists wanted to explore a different perspective; their art work demonstrated issues that were affecting society in the matter of progress and change. The mural art throughout the United States reflected similar social commentary.

The Chicano movement brought spirit, hope and cultural issues to the eyes of the artists, activists, poets, and writers who wanted to take action, who in turn shared their views with the larger world by utilizing public space as their medium. This exclusive sense of presentation and style became a form of communication; these murals were placed in public space where everyone in society could see and view the work. The murals brought light to the city of Los Angeles; it gave communities hope, change, and a voice. This form of public art became an exclusive sense of style within the community and the culture; murals became part of the community and gave the community a sense of identity. This ongoing project to create these public arts became an essential role of communication and presented positive imagery to the communities; neighborhoods were essential locations to place these murals. Mural art brought a new meaning to these neighborhoods and communities. Merken, looking at the importance of location of mural art, notes

<sup>c</sup><sup>c</sup>The barrios and neighborhoods of East and Southeast Los Angeles are well worth this exploration. Mural art as a vehicle for social commentary is highly developed here, where Chicano artists shout out by establishment art galleries have taken their work to the public wall and with enormous pride and energy have created big art – immense, flamboyant imageries, born of a defiant social consciousness and nurtured by intense community pride<sup>22</sup> (7). Artists were eager to create a different sense of representation; public space was used to speak out and support the action of the Chicano movement.

# Persuasion

### Galindo 3

These artistic individuals wanted to make a statement and present different aspects of the Hispanic community. There were different groups of artists who wanted to make a difference for the East Los Angeles communities; these groups of artists and art-activists began to explore different options and point of views. In the process of creating these murals it was very important for the artists to speak with members of the community; they wanted to build a relationship with the communities. Different issues and subjects were raised in the discussion with the communities; the main focus was to create art that dealt with issues and subjects that were affecting the community as a whole. The goal was to empower the community by the representation of the murals. Dozens of murals were created which transformed these communities by the intense and expressive line of presentation. These public arts were greatly successful through the efforts of the artists and the community. Estrada Courts is well-known for its street gallery murals which reflect the mural art movement. This site is one of many important communities in Los Angeles that has so much history and story; each mural created in this community has a significant meaning. The Estrada Courts neighborhood means a great deal to me personality because I grew up in this community with my mom and my two sisters. This was my home where I lived, went to school, and met by best friends. As a child I remember walking home from school and I would see these great murals; I did not know what they meant, but I knew they were important. People would take photos of these murals; I did not understand why these pictures were so important until I got older. There was one particular mural titled *We are not a Minority* located right next to my apartment complex. The mural payed tribute to the Revolutionary leader Che Guevara who symbolized strength, unity, wholeness and power to the hard working immigrant and the Mexican American. The painting reflects more than beauty; it reflects power, strength, pride, unity, knowledge and courage. This mural was completed in 1978 which was a time when the country was going through radical changes. The painting is very detailed; the composition of the mural presents a visual attraction. The artist thoroughly thought of every detail from the colors to the writing. First each word has a different font; every word played an important role in the overall work of art. The mural is titled *We are not a Minority*; the words "We Are" represent unity for the Hispanic culture. "Not" is in bold red in order to catch the public's attention almost alarming the audience. The "A" is very interesting because the artist could have left it as a regular "A"; instead the artist made the letter "A" as an image of a pyramid presenting the rich culture and the Hispanic heritage. The word "Minority" comes out almost yelling at the audience with exclamation marks at the end. The face of this brown man who happens to be "Che Guevara" pointing at everyone in the world signifies change and equality to all people. This mural says "We Are Not a Minority<sup>2</sup>; it yells we are not small and insignificant. We were here long before the Unites States, the border crossed us, and we are here now so let's make a positive change. The mural represents the desire for justice, equality and respect. These artist and art-activists wanted to create change; these individuals devoted their lives to

# Writing the College Essay

Galindo 4

this cause they wanted to present positive imagery for these communities.

The mural movement represented important aspects of the Hispanic community through the works of the Chicano artists for the act of social communication and social change; female and male artists contributed their own sense of style to the mural art movement. These artists wanted to capture particular movements that influenced them as individuals as well as artists. Their art work represented issues and subjects that affected the Hispanic community; the artists expressed their own creativity and point of view. Artists wanted to celebrate the Hispanic community. Mexican American artists wanted to create a new world and a new sense of perspective for Hispanic communities. This form of representation opened new line of imagery and presentation; public arts such as murals became a universal line of social communication. The mural art movement brought new changes and perspectives, each artist giving their own individuality through their sense of expression and influence. Public arts like mural painting opened new opportunities for future artists that wanted to communicate particular issues and subjects; this form of medium influenced artists to express themselves in a universal sense of communication.

Galindo 5

Works Cited

Merken, Betty and Stefan. *Wall Art: Megamurals & Supergraphics*. Philadelphia: Running Press, 1987. Print.

### Exercise

Use the model essay to answer the following questions:

- 1. What is being argued in this essay?
- 2. Is the evidence convincing? If so, give reasons. If not, why not?
- 3. Where could this essay benefit from more specific examples?
- 4. What additional information would you like to see in this essay?
- 5. Create an alternative title for the essay.
- 6. What are the strengths of this essay?

# Literary Analysis

# Literary Analysis

A literary analysis essay uses details and examples to support a claim you make about a written work as a whole or some smaller aspect of the work.

The goal of this essay is to provide **your perspective** on how to better understand a character, theme, plot, or entire work of literature.

# Terms to Know

Primary source: The story or book you are reading and writing about.

**Secondary source:** Outside sources that relate directly or indirectly to the primary source.

Plot: Actions and events that make up the storyline.

**Character**: A person (god or animal) who exhibits thoughts and actions in a narrative work.

**Theme**: A common idea found throughout a work or found repeated in the narrative.

Setting: The surroundings, environment, and time period of a narrative.

Tone: The author's attitude to the subject.

**Conflict**: A struggle between two forces.

**Internal** = character is struggling with something on the inside such as what is right or wrong

**External** = character is struggling with something outside of himself/ herself such as another character, nature, society, technology, gods.

Things to consider when discussing and writing about literature: class, gender, race, history, culture,

# **Reading Skills**

Active Reading is key to a good essay. To read actively, try the following:

**Highlight** passages you find interesting either because they seem to represent a theme or they simply stand out. Make a note in the margin about what you were thinking when you highlighted the passage.

**Annotate**: Take notes both in the margin and on a separate piece of paper as you read as well as when you finish each chapter

Ask Questions both in your notes and in class.

43

**Create** your own shorthand. For example, if I'm noticing a lot of religious references, I put an R in the margin next to where the reference is. In addition, I put an R in the upper corner of the page so I can easily flip through the book later and find all the religious references if I so choose to write an essay on that.

**Know** that your unique perspective on the reading is what will make a good essay

(To hack a computer is to gain access to it. Similarly, the reading skills identified above (HAACK) help you gain access to texts.)

### Organization of Literary Analysis Essay

Organization is usually dictated by your thesis. For example, if you are trying to show a character has matured in the way she interacts with society, you will likely adhere to a chronological order that somewhat matches the order of the plot.

If, however, you're trying to show the different ways the supernatural plays a role in determining the fate of characters, your essay will likely not adhere to the chronological order of the plot. Rather, each body paragraph may examine a different character's dealings with the supernatural. Or each paragraph may deal with a particular way the supernatural acts, in which case, different events throughout the book will be brought into each body paragraph.

### Transition Words

Transition words help the reader know when you are moving from one example to the next or from one idea to another.

For a complete list of transition words see "Appendix A: Transition Words".

# Literary Analysis

Jose Santiago Mrs. Tompkins English A 11 December 2011

### The Flight Pattern Illusion

Sherman Alexie's short story "Flight Patterns" demonstrates that people's identities are lost within people's misperceptions. The characters in the story try to hold on to their identity but due to stereotyping they lose their identity.

Throughout the story William's identity is always mistaken. Everywhere William goes he is confused for something he is not. William says, "People usually think I am a long haired Mexican" (116). People think because he lives in the United States of America and is dark skin that he must be Mexican. William feels that he is a normal man but he is struggling with keeping his identity. When William informs people that he is Indian, most people do not know which type of Indian he is. William says, "I am Indian ... no, not jewel on the forehead Indian, I am bows and arrows Indian" (115). William's identity is lost within two types of Indians, causing him to resort to stereotyping in order to convey his ethnic identity. Once William informs people that he is Indian, people expect him to be sacred and care about the land. William does not really care about the land; he just wants to be a normal man. His feeling about this is expressed in the following quote: "Who cares about uranium mines and nuclear waste dump site and sacred land? Who cares about the recovery of tribal languages?" (103). Even though William is Indian, he does not want to be a like every other Indian; he wants to be himself.

William is not just a victim of people's misperception as he also misperceives others. One example of William's misperceptions of others is that "William always scanned the airports and airplanes for little brown guys who reeked of fundamentalism" (107). Even though William is a brown man himself, he still stereotypes other brown guys as potential terrorists. Ironically, he is also stereotyped as a potential terrorist. William and every other dark skin person are victims of circumstance in a post 9/11 era. In the story William feels he would be treated better if the terrorist were not brown. He feels that "If Norwegian terrorist had exploded the World Trade Center, then blue eyed blondes would be view with more suspicion or so he hoped" (108). In his view, even if a light skin person blew up the world trade center, he did not have hope in society to be different. The U.S.A has been plagued with racism since it was born. Every dark skin person has always been misperceived as untrustworthy.

Santiago 1

# Writing the College Essay

Santiago 2

William is not the only victim of stereotyping: Fekadu, the cab driver that befriends William, has suffered because of stereotyping. When William first met Fekadu he thought what most people think about a black man in America, something negative. William describes him as "a black man with a violent history" (114). As soon as he thought this he felt bad. The reasons we know that he felt bad is in the following quote: "[William] immediately reprimanded himself for racially profiling the driver" (114). William is a nice guy but everyone stereotypes everyone. Those who deny it are much worse, because they stereotype and they lie about it. Fekadu has suffered the loss of his identity because of the stereotypes America has of black people. Fekadu say "because people think I am black [they see me] only as a crack addict on welfare" (117). Fekadu's identity suffers because of his skin color. Being black, people just see him as a cab driver not realizing that he was a pilot and studied at Oxford. Fekadu is an intelligent man but people still think he is a black American. Fekadu says that "they always want to hip hop rap to me," or they ask him, "Are you east coast or west coast?" and he responds "I am Ivory Coast" (117). Since Fekadu is dark skin they assume he is black and that he should know the culture of black America.

Ethnicities are not the only things that are being lost, also the roles of man and woman and how they are viewed. In modern society women are taking over jobs that were traditionally viewed as a man's job. Women are now providers of their family. They call this movement feminism. That is why "husbands and children who kept looking up feminism in the dictionary" (108) are viewed as new age parents, unlike William who feels he is old fashion. William himself has said, "He suspected he was an old fashion bastard who wanted his wife to stay at home and wait, wait, wait for him" (109). William is a warrior who feels that it is his job to provide for his family; that is why he asks his wife to stay at home.

Whether it is self-identity or roles of man and woman, society has always had something to say and what we should be. The characters in the story struggle with their identity. They know who they are but society will not let them keep their identity. The stereotyping that both William and Fekadu suffer has caused them to lose their identity and they struggle to keep their identity.

# Literary Analysis

### Exercise

Use the model literary analysis essay to answer the following prompts.

- 1. Who are the victims of stereotyping?
- 2. How does William misperceive other people?
- 3. How are the body paragraphs organized?
- 4. What would you add to this essay if you were the author?
- 5. Create an alternative title for the essay.

# 3

# Understanding Grammar

Sentence Parts

Clauses and Phrases

Writing Clearly

Common Word Errors

Problem Words

Italics and Quotations

Capitalization

# Sentence Parts

# Verbs

A verb shows *action* or *state of being* and is one of the key building blocks to every sentence you write.

Action Verbs are typically actions you can physically do.

Ex. kick, run, hide, dance, drive, write, jump

Action verbs can also be actions you can't see such as: Sue thought about pets. She wanted a puppy.

Action verbs tell when something takes place.

My dog runs faster than yours. (present tense) Yesterday he ran around the block. (past tense)

State of Being Verbs show a temporary or permanent state of being

Ex. am, is, are, was, were + be, being, been

State-of-being verbs can be the main verb of the sentence; as in:

Sally is my best friend.

Or a state-of-being verb can be used as a helping verb; as in:

She is going on a vacation. (more on helping verbs below)

The verbs: be, being, and been **always** need a helping verb; as in:

Pat has been sick all week.

State-of-being verbs can show time.

The present tense state-of-being verbs are: **am**, **are**, **is**.

Past tense state-of-being verbs are: was and were.

Linking Verbs link a noun (the subject) with an adjective, noun, or pronoun.

Ex:	(sensory verbs)	(other state-of-being verbs)
	feel	appear
	look	become
	seem	grow
	smell	prove
	sound	remain
	taste	stay
		turn

**Helping Verbs** "help" the action verb and allow more subtlety of expression. Helping verbs define the tense (past, present, future) or change the meaning of the main verb.

am is	can		has	
are	could	do	have	
was	shall	did	had	+ ACTION
were	should	does	may	
be	will	ubes	might	
being	would		must	
been				

More than one helping verb can be combined.

Ex. could have been: We could have been playing basketball.

Other points to remember:

Not every sentence will have a helping verb with the main action verb.

When you see an "ing" verb such as "running", be on the lookout for a helping verb also.

Sometimes there is another word which separates the helping verb from the main verb. One common example is "not."

Ex. The dog couldn't find the tennis ball.

The helping verb is could and the main verb is find. (Not is not a verb.)

A sentence may contain up to three helping verbs to the main verb. Ex. The police must have been chasing the speeding car.

The helping verbs are: *must, have,* and *been*; the main verb is *chasing*.

**Irregular Verbs** have irregular forms in the past tense and past participle. When you are uncertain about the form of a verb, consult the following list.

Past	Past Participle
arose	arisen
was/were	been
bore	borne
began	begun
bit	bitten/bit
blew	blown
broke	broken
brought	brought
-	bought
caught	caught
chose	chosen
came	come
	arose was/were bore began bit blew broke brought bought caught chose

(CC) BY-NC-SP

English A Handbook by Bruce Peppard & Stephanie Schwartz is licensed under a Creative Commons Attributionmmercial-ShareAlike 3.0 United States License.

creep dive do drag draw dream drink drive drown eat feel fight fly forget forgive get give go grow hang hide know lay lead lie light lose prove ride ring rise run see seek set shake sing sit speak spring steal sting strike swear swim swing take tear think throw wake

wear

write

crept dived/dove did dragged drew dreamed drank drove drowned ate felt fought flew forgot forgave got gave went grew hung hid knew laid led lay lit lost proved rode rang rose ran saw sought set shook sang sat spoke sprang stole stung struck swore swam swung took tore thought threw woke/waked wore wrote

crept dived done dragged drawn dreamt drunk driven drowned eaten felt fought flown forgotten forgiven got/gotten given gone grown hung hidden known laid led lain lit lost proved/proven ridden rung risen run seen sought set shaken sung sat spoken sprung stolen stung struck sworn swum swung taken torn thought thrown woken/waked/woke worn written

# Grammar

### **Consistent Verb Tense**

Do not shift tenses unnecessarily.

Notice the inconsistent verb tenses in the next example:

The thief **ran** from the store. Bystanders **call** the police and **identified** the thief. The police **chase** after the thief and **caught** him two blocks from the store.

The following example uses consistent verb tenses:

The thief **ran** from the store. Bystanders **called** the police and **identified** the thief. The police **chased** after the thief and **caught** him two blocks from the store.

### **Advanced Verb Tenses**

Verbs tell us when something occurred. The most common verb tenses are present, past, and future. Yet there are nine other tenses that allow writers to be more specific and subtle. See the chart below for an example of all twelve tenses.

Tenses	Examples
Present	I laugh
Past	I laughed at the comedian's joke
Future	You will laugh when you hear the joke too.
Present perfect	Gail has laughed at his jokes before.
Past perfect	They had laughed for hours before they left the show.
Future perfect	The audience will have laughed for hours by the time they leave.
Present progressive	I am laughing already.
Past progressive	She was laughing during the show.
Future progressive	The crowd will be laughing tonight.
Present perfect progressive	The audience has been laughing for hours.
Past perfect progressive	The crown had been laughing until the new act started.
Future perfect progressive	Gail will have been laughing at this comedian for an hour by the time his set is over.

### Notes on Advanced Verb Tenses

The **perfect tenses** are formed by adding *have*, *has*, or *had* to the past participle. Ex: has laugh + ed

The **progressive tenses** are formed by adding *am*, *is*, *are*, *was*, *were* to the present participle. Ex: were laugh+ing

The **present progressive tenses** are formed by adding *have been*, *has been*, or *had been* to the present participle. Ex: have been laugh+ing

### **Present Perfect** = have or has + past participle

The present perfect tense expresses an action that began in the past and has recently been completed or is continuing in the present.

The firefighters have just agreed on a new contract with the city. Mr. Nguyen has worked at his job for twenty years.

### **Past Perfect** = had + past participle

The past perfect tense expresses a past action that was completed before another past action.

I had just started eating when I heard my neighbor call for help. Mozart had learned to compose music by the time he was seven.

### **Present Progressive** = am, is, or are + -ing form

The present progressive tense expresses an action still in progress.

I am cycling every weekend this month. My son is growing taller.

### **Past Progressive** = was or were + -ing form

The past progressive expresses an action that was in progress in the past.

She was spending three hundred dollars a month on her phone bill before she locked into a better plan.

Last week my favorite movie was playing at my favorite theatre.

### **Active and Passive Verbs**

When the subject of a sentence performs the action of the verb, the verb is an active verb.

When a sentence is written in the passive voice, an object is acted upon. The "doer" of the action may or may not be included in the sentence.

Active	Passive
Lassie caught the frisbee.	The frisbee was caught by Lassie.
Lassie caught the frisbee. (The subject, <i>Lassie</i> , is the doer of the action.)	(The subject, frisbee, is acted upon.)
The electrician rewired the house.	The house was rewired by the electrician.
(The subject, <i>electrician</i> , does the action.)	(The house does not do the remodeling.)

Sentences written in the passive voice are less powerful than sentences in the active voice. Using the active voice makes writing more direct and concise.

The passive voice is most appropriate when the performer of the action is unknown or when the intention is to emphasize the receiver of the action.

Ex. My car was stolen! (The identity of the thief is unknown.)

Several protestors were arrested for destruction of public property. (The receiver of the action, *protestors*, is being emphasized.)

### Nouns

A noun is a person, place, thing, or idea.

Common Noun Endings

-tion: Constitution, exemption, pollution, deduction
-ness: happiness, sadness, emptiness
-er/or: actor, painter
-ist: capitalist, journalist
-ism: capitalism, magnetism
-ment: development, arrangement
-ity: severity, paucity

### **Proper and Common Nouns**

Proper Nouns name specific people or places

Proper nouns are always capitalized. Always!

Jacob	Mexico	President Obama	Mother Theresa
Cathy	New Zealand	Matt Damon	Ghandi

Proper nouns may also refer to times or to dates in the calendar:

January	Monday	Memorial Day
February	Tuesday	Thanksgiving

Common Nouns are all nouns that aren't proper nouns.

### Nouns as Subjects

The subject of the sentence is the noun (or pronoun) doing the action or being something. It's what the sentence is about.

To find the noun that is the subject:

- Step 1: Find the verb.
- Step 2: Insert the word who or what before the verb, and read the sentence as a question.
- Step 3: Answer the question. Your answer will be the subject.

# Grammar

Example: Cows have four stomachs.

Step 1: The verb is *have*.

Step 2: Who or what has four stomachs?

Step 3: Cows have four stomachs. Therefore, cows is the subject.

### Pronouns

Pronouns take the place of nouns (persons, places, things, or ideas).

Subject Pronouns	<b>Object Pronouns</b>
Ι	me
you	you
he	him
she	her
it	it
we	us
they	them

Subject pronouns are subjects of verbs.

She scored the winning goal.. (She is the subject of the verb scored.)

We postponed our wedding. (We is the subject of the verb postponed.)

### Rules:

1. Always use a subject pronoun in a sentence with more than one subject.

Incorrect:Dalia and me went to the mall last week.Correct:Dalia and I went to the mall last week.

If you are confused, read the sentence out loud and try each pronoun by itself. "Me went to the mall last week" will sound funny, but "I went to the mall last week" will sound correct.

2. Use a subject pronoun after different forms of the verb be, including *am*, *is*, *are*, *was*, *were*, *has been*, *have been*, and others.

Correct :	It was she who called.
Correct:	She was the one who called.

In spoken English, many people break this rule because they are unaware of it. However, in writing, proper grammar is expected. One way to avoid these stilted yet correct constructions is to reword each sentence as written above.

(CC) BY-NC-S

3. Use subject pronouns after *than* or *as* when a verb is understood after the pronoun.

You run faster than I (run). (The verb *run* is understood after *I*.) She is as stubborn as I (am). (The verb *am* is understood after *I*.) They do not go out as much as we (do). (The verb *do* is understood after *we*.)

**Relative Pronouns** start a phrase that gives more information about someone or something already mentioned in the sentence.

who whom whose that which

The actor, who is the best in her field, won an Oscar.

The scientist whom I most admire is Einstein.

The Vanderbilts, whose mansion is in Newport, live in Rhode Island.

I prefer the shows that are in my instant queue.

Each relative pronoun above refers to a specific word that precedes it in the sentence. *Who* refers to actor, *whom* refers to scientist, *whose* refers to Vanderbilts, and *that* refers to shows.

Only one of these relative pronouns above begin phrases that contain non-essential information, and that phrase is set off with commas for that reason.

Relative Pronoun Tips:

*Who, whose,* and *whom* refer to people and animals with names (as in Lassie). I cannot remember whose phone I borrowed.

Which refers to things.

Pass me my keys which are still in the door.

That can refer to groups or things.

The whale that beached began to smell after a while.

The team that led the season ended up losing early in the finals.

*Who* is a subject pronoun and will be used as the subject of a verb. I'm looking forward to seeing who will win the Nobel Prize.

*Whom* is an object pronoun and will be used as the object of a verb or a preposition.

I can't figure out whom I should blame for the broken window. To whom should I write this check?

# Grammar

Possessive Pronouns show ownership or possession.				
	my, mine your, yours his her, hers its	our, ours your, yours their, theirs		
	Exam	nples		
That book is <b>mine</b> . Your	book is over t	here.	<b>Our</b> books are in the locker.	
Note that these wor	ds are show p	ossession w	ithout an apostrophe!	
Demonstrative Pronouns	refer to a pers	son or a thin	g.	
this	that	these	those	
<i>This</i> and <i>these</i> refer to thing are farther away.	gs that are clo	ose. <i>That</i> and	d <i>those</i> refer to things that	
Examples:May I use this letter opener? I will open these letters. Those kids playing at the park are having fun.Reflexive Pronouns refer to the subject of the sentence and are used for emphasis.				
myself	herself		ourselves	
yourself	himself		yourselves	
	itself		themselves	
	Exan	nples		
I'll take out the trash myselj	f. Th	e command	er <i>himself</i> made the call.	
She <i>herself</i> was not there.	Th	e volunteers	did it by themselves.	
When reflexive pronouns are plural, -self becomes –selves. Example: The couple treated <i>themselves</i> to a night without children.				

# Prepositions

A preposition is a word that shows position or location or time.

The following sentence will help you find most prepositions that you encounter in sentences:

THE SQUIRREL RAN \_\_\_\_\_ THE TREE.

Any one word that fits in that blank is a preposition.

There are a few important prepositions that do not fit into the sentence above. These you will need to memorize so you can locate them easily when you are analyzing sentences. The most frequently used exceptions are: like, of, with, except, during. Use the mnemonic LOWED to remember them.

Prepositional phrases

Prepositions are very important to identify because within a sentence, a preposition will begin a prepositional phrase. Here are some examples:

across the river	on my way	over the years	beyond the parking lot
to the store	from school	along the fence	after dark
like her	with my friends	except tomatoes	during the game.

Each one of these preposition phrases begins with a preposition and ends with a noun.

The subject and the verb will NEVER be inside a prepositional phrase.

This is why recognizing prepositional phrases is so very important. Eliminating those phrases makes it much easier to locate the verb and then the subject.

From now on, every time you analyze a sentence you will locate and eliminate the prepositional phrases first, then find the verb(s) and only then locate the subject(s). This will make your task much, much easier!

# Adjectives

An adjective is a word that modifies a noun or pronoun by describing, quantifying, or identifying it.

Adjectives usually appear before the noun being modified. Used appropriately, adjectives can help bring a sentence to life.

The monkey ran to the zookeeper who was carrying food.

The **excited**, **howling** monkey ran to the **slow**, **unaware** zookeeper who was carrying the **bright yellow** bananas.

Four basic types of adjectives follow:

a

Descriptive Adjectives describe the noun or pronoun.

red Corvette tall mountain twenty elephants bright light ambitious athlete smiling sloth modern times sweet strawberries witty student mature writer empty cup shrill laugh

**Predicate Adjectives** usually appear after the noun and are connected to the noun with a linking verb.

The carpet is **clean**. The trash smells **bad**. She seems **angry**.

Proper Adjectives are the result of using a proper noun. Note they are capitalized.

Canadian prime minister Nixon era Shakespearian drama

Articles are not often thought of as adjectives, but they do function as adjectives.

an the

Exercise: Circle the adjectives in the following sentences.

1) I love the humorous show *Bear in the Big Blue House*.

2) The cool, dark waters surrounded me when I dove into the clear lake.

3) While patiently waiting for the yellow bus, the chilly wind blew off my blue hat.

4) The thin dancer performed an African dance in the large theatre.

5) We walked in the French village after getting off the fast train.

# Adverbs

A dverbs modify or describe verbs, adjectives, and other adverbs. While many adverbs end in *ly*, not all do. To make it even more confusing, some adjectives end in *ly*. More often than not, if you have a word ending in *ly*, you have an adverb.

Generally, adverbs answer *how*, *when*, *where*, and *why* about verbs, adjectives, and adverbs.

### Examples:

The bus arrived **late**. (indicates *when* the bus arrived) Samantha banged on the drums **loudly**. (indicates *how* she banged on the drums) I **always** do my homework. (indicates *when* I do my homework) Jamie does his work quietly. (indicates *how* Jamie works)

Exercise: Circle the adverbs in the following sentences.

- 1) He drives carefully because he has a new driver's permit.
- 2) The fastball came dangerously close to the batter's head.
- 3) The baseball team played extremely badly last week.
- 4) The squirrel hid the acorns nearby.
- 5) Jenna reads fast, but Cathy reads slowly.
- 6) The high jumper easily cleared the bar.
- 7) Hercules promised to try harder on his next task.
- 8) Shouting loudly, the lawyer honorably defended her client.
- 9) The lovely dove flew furiously at the soaring hawk.

10) Clinging tightly to the rope, the nervous mountain climber prepared for another blast of cold wind.

# **Clauses and Phrases**

Clauses and phrases are the building blocks of sentences. Sometimes a sentence is made of only one of these building blocks. Other times, a sentence is made from a combination of these building blocks.

### Clauses

A clause is a group of words that has a subject and a verb working together.

There are two types of clauses you'll need to know to become a better writer. Recognizing the differences between these types of clauses will help you tremendously when it comes to common writing errors like fragments, run-ons, and comma-splices.

**Dependent Clause:** a clause that cannot stand alone as a sentence. While it has a subject and a verb, a dependent clause does not express a complete thought.

Examples: Although I enjoy horseback riding Whenever I go to the beach Because my car wasn't running

A dependent clause cannot be a sentence by itself. If you punctuate a dependent clause like a sentence, you will have a fragment.

**Independent Clause:** a clause that can stand alone as a sentence. It has a subject, a verb, and expresses a complete thought.

Examples: I enjoy horseback riding. The beach is a great place for family reunions. I bicycled to work.

Independent clauses can be punctuated as sentences because they have everything needed to be a sentence (a subject, a verb, a complete thought).

### Phrases

A phrase is a group of related words that does not contain both a subject and a verb (sometimes they lack both a subject and a verb). Phrases are used in sentences but cannot be sentences by themselves.

> Examples: driving to school (gerund phrase) against a house (prepositional phrase) a self-made man (noun phrase)

# **Combining Clauses**

Knowing the different types of clauses helps you write different kinds of sentences.

# The Simple Sentence

A simple sentence is made from one **independent clause**.

Examples:

I love chocolate candy. Mia and Josh like to dance. My house is too small.

# The Compound Sentence

A compound sentence is made from **two independent clauses**.

The two independent clauses may be joined by using a comma and a coordinator or by using a semicolon.

1) Using a comma and a coordinator

Independent clause,	for	independent clause.
	and	
	nor	
	but	
	or	
	yet	
	SO	

Examples:

Thomas Edison failed many times, but he kept trying.

Albert Einstein was a great scientist, and he enjoyed playing the violin Tip: An easy way to remember the coordinators is with the word **fanboys**.

2) Using a semicolon

Independent clause; independent clause.

Examples:

My piano has been sounding funny lately; I think it needs a tune up. My mp3 player has been acting erratic lately; it's time for a new one.

Tip: Semicolons should only be used to join two related independent clauses.

Be sure not to confuse coordinators with conjunctive adverbs or subordinate conjunctions.

See Appendix B

# The Complex Sentence

A complex sentence is made from an independent clause and one or more dependent clauses.

### **Subordinating Conjunctions**

Subordinating conjunctions such as *after*, *although*, *because*, *since*, or *when* introduce dependent clauses. These dependent clauses must always be joined with an independent clause.

Independent clause dependent clause.

Dependent clause, independent clause.

Note: When the dependent clause comes before the independent clause, you must have a comma between them.

Examples:

When I was young, I couldn't ride a unicycle.

I can now ride a unicycle because I kept trying.

After we went to the movie, we went out for pizza.

Tip: Using subordinate clauses is an effective way to vary sentence style and to express clearly the relationship between the independent and dependent clauses.

# Relative Pronouns and Clauses

A relative pronoun is a word that describes a noun or pronoun.

Common relative pronouns are who, whom, whose, that, and which.

The relative pronoun and the group of words that follow are called a **relative clause.** 

Relative clauses must always be joined with an independent clause to form a sentence.

Relative clauses give more information about someone or something already mentioned in the sentence.

Examples:

My sister, **who is a hockey fan**, has a framed picture of the Bruins.. The painter **whom I most admire** is Monet.

The Solanos, whose hats are all the rage, live in Vienna.

I liked five songs that were on my friend's playlist.

Tip: Using relative clauses is an effective way of combining sentences and of varying sentence structure.

### Exercise

Identify each of the following word groups as either a dependent (Dep.) or independent (Ind.) clause.

(Dep. Ind.)	1) we enjoyed the movie
(Dep. Ind.)	2) before closing the store for the night
(Dep. Ind.)	3) after riding my bicycle across the United States
(Dep. Ind.)	4) the car broke on the freeway
(Dep. Ind.)	5) when I met you for our study group
(Dep. Ind.)	6) since you have been gone
(Dep. Ind.)	7) although we have known each other for a long time
(Dep. Ind.)	8) because I drove my father's car into the garage door
(Dep. Ind.)	9) that book is the best one around
(Dep. Ind.)	10) the best music video ever created

# Writing Clearly

### Fragments

A fragment is a writing error that occurs when a group of words is punctuated like a sentence but lacks a subject or a verb or doesn't express a complete thought.

For a sentence to be complete, it must have a subject, have a verb, and express a complete thought.

If any one of these parts is missing, you have a fragment.

### **Fragment Examples**

Missing a subject:

Caught the winning pass. (Who caught it?) And threw the football into the end-zone for a touchdown. (Who is throwing?)

**Missing a complete verb:** The boy bitten by the dog. (was bitten) The garden with its pleasant smell of roses. (Where is the verb?)

### Lacking a complete thought:

After Alicia passed her math test. (What happens after?) This morning when I was taking my morning run. (What happened?)

### **Fixing Fragments**

After identifying what part is missing, add the missing part. Shown are possible ways to fix the fragments identified above.

Sam caught the winning pass.

The quarterback threw the football into the end-zone for a touchdown.

The boy was bitten by the dog.

The garden smelled pleasantly of roses.

After Alicia passed her math test, she celebrated with her study group.

This morning when I was taking my morning run, I saw a raccoon.

### Review

Be sure each of your intended sentences has a subject, has a verb, and expresses a complete thought.

If you find one of the parts is missing, add the missing part.

66

### Exercise

Correct each fragment in the space provided and circle the part in parentheses that is missing. s = subject, v = verb, ct = complete thought

1. (s, v, ct) Some things are difficult to do. Like winning the lottery.

2. (s, v, ct) People spend a lot of money on lottery tickets. Despite the odds.

3. (s, v, ct) Although the odds of winning the MEGA Millions jackpot is 1 in 176 million. People still continue to play.

4. (s, v, ct) Some people reason spending money on the lottery is worth fantasizing how they would spend the jackpot if they won. Others that much of the money raised goes to higher education.

5. (s, v, ct) Still others reason that someone has to win. May as well be me.

6. (s, v, ct) While the lottery is often considered to be a retirement plan for people bad at math. Many people truly believe they will win.

7. (s, v, ct) With the odds so much against winning. It is no wonder people turn to the supernatural for help.

8. (s, v, ct) Prayers, lucky numbers, lucky stores, lucky clothing, Tarot cards, and fortune cookie numbers are some common aids lottery players turn to for help.

9. (s, v, ct) One thing is for sure. If you don't play, you won't win. By buying a ticket, you've increased your odds of winning. To 1 in 176 million.

10. (s, v, ct) I would rather take that \$2 a week and invest it in a real retirement account. I may not get rich off it, but I like the odds better. A much safer bet.

### Run-on

In order to understand run-ons and comma-splices, you must become familiar with independent and dependent clauses.

An independent clause is a group of words that can stand alone as a sentence. In other words, it has a subject, it has a verb, and it expresses a complete thought.

A dependent clause cannot stand alone as a sentence because it lacks a subject, a verb, or a complete thought.

### Definition:

A run-on is a writing error that occurs when two or more independent clauses are joined without punctuation. Run-ons create confusion for readers and should be eliminated from your writing.

Example:

My car ran out of gas I pushed it to the nearest gas station.

The first independent clause is "My car ran out of gas."

It has a subject: "car"

It has a verb: "ran out"

It expresses a complete thought.

The second independent clause is "I pushed it to the nearest gas station."

It has a subject: "I"

It has a verb: "pushed"

It expresses a complete thought.

### **Fixing Run-ons**

The four different ways to fix run-ons are identified below.

Method 1: Make the two independent clauses two distinct sentences.

Example: My car ran out of gas. I pushed it to the nearest gas station.

Method 2: Add a comma and a coordinating conjunction.

(A coordinating conjunction is a word used to connect words, phrases, and clauses. The coordinating conjunctions are for, and, nor, but, or, yet, so.)

Example: My car ran out of gas, so I pushed it to the nearest gas station.



(Only use this method if the two independent clauses share a close relationship with each other. Try not to overuse this method.)

Example: My car ran out of gas; I pushed it to the nearest gas station.

My car ran out of gas; therefore, I pushed it to the nearest gas station.

Method 4: Make one of the independent clauses a dependent clause.

Example: Because my car ran out of gas, I pushed it to the nearest gas station.

In this example, the first independent clause has been changed to a dependent clause.

Comma Alert! Note: When a dependent clause comes before an independent clause, a comma is used to separate them.

Example: I pushed my car to the nearest gas station because it ran out of gas.

(There are no commas in this second example because the independent clause comes before the dependent clause.)

**One Final Note**: When it comes to fixing run-ons, variety is the key. Try using different methods so that your sentences do not all have the same rhythm.

# Grammar







Exercise Use each of the four methods outlined above, to correct each run-on. Phineas and Ferb

1. The show Phineas and Ferb premiered in 2007 the idea for the show was around since 1991.

2. Within a couple of years the show became wildly successful by 2012 Phineas and Ferb was the most watched television show for pre-teens.

3. The show was created by Dan Povenmire and Jeff Marsh they are also the voices of Major Monogram and Doctor Doofenshmirtz.

4. The plot of the show is divided between two main themes Phineas and Ferb spend each day making the best of summer Perry the platypus protects the tri-state area from the ever-plotting evil Dr. Doofenshmirtz.

5. The show features love interests between Candace and Jeremy, Buford and Bridgitte, Isabella and Phineas, and Ferb and Vanessa.

6. The main characters create impossible inventions such as a roller coaster that goes into outer space, a time machine, a portal to Mars, and an airplane that could go around the world in a single day they also have an annoying sister who tries to bust them whenever she can.

7. The show is an animated comedy that appeals to audiences of all ages it even includes catchy musical numbers.

8. One of the appealing aspects of the show is that things are not always as they appear for example, Perry is a secret agent and the bully Buford has a loving soft side.

9. The bully Buford is an excellent example of the complexity of characters on the show he speaks fluent French and Latin, plays the violin, and loves his pet goldfish.

10. The show was eventually picked up by Disney it has been a tremendous success.

(CC)) BY-NC-S

## Comma Splice

In order to understand run-ons and comma splices, you must become familiar with independent and dependent clauses.

An independent clause is a group of words that could stand alone as a sentence. In other words, it has a subject, it has a verb, and it expresses a complete thought.

A dependent clause could not stand alone as a sentence because it lacks a subject, a verb, or a complete thought.

#### **Definition**:

A Comma splice is a writing error that occurs when two independent clauses are joined with only a comma. A comma splice is a type of run-on.

Example:

The velodome became slippery, the cyclists slowed down.

The first independent clause is "The velodome became slippery"

It has a subject: velodome

It has a verb: became

It expresses a complete thought.

The second independent clause is "the cyclists slowed down"

It has a subject: cyclists

It has a verb: *slowed* 

It expresses a complete thought.

#### **Fixing Comma Splices**

The same four ways used to fix run-ons are used to fix comma splices.

Method 1: Make the two independent clauses two distinct sentences.

Example: The velodome became slippery. The cyclists slowed down.

Method 2: Add a coordinating conjunction after the comma.

(A coordinating conjunction is a word used to connect words, phrases, and clauses. The coordinating conjunctions are *for*, *and*, *nor*, *but*, *or*, *yet*, *so*.) Example: The velodome became slippery, so the cyclists slowed down.

Method 3: Use a semicolon between the two independent clauses.

# Grammar

(Only use this method if the two independent clauses share a close relationship with each other. Do not overuse this method.)

Example: The velodome became slippery; the cyclists slowed down. The velodome became slippery; consequently, the cyclists slowed down.

Method 4: Make one of the independent clauses a dependent clause.

Example: Because the velodome became slippery, the cyclists slowed down.

In this example, the first independent clause has been changed to a dependent clause. It is now dependent because it doesn't express a complete thought.

Comma Alert! Note that when a dependent clause comes before an independent clause, a comma is used to separate them.

Example 2 (Method 4): The velodome became slippery just before the cyclists slowed down.

(There are no commas in this second example because the independent clause comes first.)

**One Final Note**: When it comes to fixing comma splices, variety is the key. Try using different methods so your sentences do not all seem alike.

#### Exercise

Using each of the four methods outlined above, correct each comma splice in the space provided. If a sentence is correct, identify it as correct.

#### Fictional UFC

1. It would be the ultimate fighting championship, a jedi knight and Superman fight to the end.

2. Both contestants have advantages, deciding who would win would be difficult.

3. A jedi could space travel and find kryptonite, kryptonite weakens Superman.

4. Aside from kryptonite, nothing seems to harm the man of steel, perhaps a light saber would be different.

5. Superman could use his laser eyes to destroy the light saber, but the jedi could use the force to keep Superman away.

6. Superman has speed on his side, not even a spry Yoda could compete.

7. Nothing on Earth seems a worthy match for Superman, however, a jedi, like Superman, is also an alien.

8. Perhaps who would win is not worth debating, both a jedi and Superman possess a moral code that would prevent them from battling each other.

#### Pronoun-Antecedent

Pronoun-antecedent agreement occurs when pronouns agree in gender and number with the word(s) they refer to (their antecedents).

You always want your pronouns to agree with their antecedents as in

the following examples:

Example: Julia passed in all her essays on time. antecedent pronoun

Explanation: The pronoun "her" refers to Julia. Because "her" is both feminine (refers to a female) and indicates one person, it completely agrees with the antecedent "Julia."

#### Example: Students should enjoy everything their college offers. antecedent pronoun

Explanation: "Their" refers to students. Because "their" is plural, it completely agrees with the antecedent "students," which is also plural. Gender is not a concern in this sentence.

The big problem with pronoun-antecedent agreement occurs when we think the antecedent is plural when it really isn't.

The following words are singular and take singular pronouns to refer to them:

"Body" Words	"One" Words	"Thing" Words	Others
nobody	someone	something	each
somebody	no one	everything	neither
anybody	one	anything	either
everybody	anyone	nothing	
	everyone		

Most of the words listed above have the word "body," "one," or "thing" in them. These words should tip you off that the words are singular.

A lack of agreement can cause confusion for individuals reading your paper.
The following two examples are **incorrect** sentences:
Example: Everyone needs to find their inner strength.
Explanation: The pronoun "their" is plural. However, the antecedent "everyone" is actually singular because it refers to each one person.

Example: Neither of the drivers had their license to drive.

Explanation: The pronoun "their" is plural. However, "their" refers to the singular antecedent "neither."

One Final Note:Be sure you're using the correct pronouns.Be extra cautious when using body, one, and thing words.

#### Exercise

Underline the antecedent and circle the pronoun that agrees with the antecedent.

- 1. Sometimes a person needs to get in touch with (his or her, their) parents.
- 2. Terry and her sister are sharing (her, their) room with Aunt Kay this week.
- 3. Before students register for next semester, (he, she, they) should check their work schedule.
- 4. Everybody needs to think twice about (their, his or her) actions.
- 5. Everyone should double check (his or her, their) answers.
- 6. Neither of the dogs wanted (her, their) day at the dog park to end.
- 7. If somebody tries to get you to try drugs, you shouldn't listen to (him or her, them).
- 8. The team did poorly throughout (its, their) regular season.
- 9. Whenever somebody opens the door, (he or she, they) (let, lets) a fly in.
- 10. The band played until (it, they) (was, were) told to leave the stage.

#### **Pronoun Reference**

If it isn't clear what word a pronoun is referring to, a pronoun reference problem is the result.

Confusing sentences result from unclear pronoun reference. Your job as a writer is to communicate clearly.

Example:

I baited the hook with a worm, but then a fish took it.

Was the hook taken or the worm? The pronoun "it" could refer to either noun.

Fixed: I baited the hook with a worm, but then a fish took the worm.

Besides appearing to refer to two different nouns, another pronoun problem can occur when the pronoun does not refer to any specific noun in the sentence.

**Poor**: I never buy coffee at Starbucks because they charge too much for a simple cup of coffeee.

Who are they? "They" is plural but Starbucks is singular. There is no noun that "they" refers to.

Good: I never buy coffee at Starbucks because the prices are too high.

**Good**: I never buy coffee at Starbucks because the owners charge too much for a simple cup of coffee.

#### Exercise

Rewrite the sentences below to make the pronoun references clear. You may add, omit, or change words, to make the sentences clear.

- 1. My mutual fund dividends fluctuate each year depending on how they manage it.
- 2. Alfred told Batman that Robin accidently burned his tuxedo.
- 3. I don't try to keep up with the latest ipad because they always change it.
- 4. King Charles was nervous about the invading army, which was not expected.
- 5. I didn't like the weather report because they said it would rain.
- 6. After the car mechanic told Cindy the price of the repair, she cried. (don't assume the mechanic is male)
- 7. After taking the disk out of the CD player, Beth sold it.
- 8. The politician won the election even though they indicated the chances were low.
- 9. The waiters brought out three burnt entrees, so we sent them back to the kitchen.
- 10. Whenever John and his brother play cards, he loses money.

#### Parallelism

Parallel structure is good to have. Parallelism is using equivalent grammatical form where appropriate.

Examples of good parallel structure:

Words In my free time I enjoy hiking, swimming, and cycling.

**Phrases** When my son grows up he wants to perform as a mime, to design video games, and to create television shows.

**Clauses** El Camino College students are great because they understand the true value of their education, they commit to learning as much as possible, and they appreciate their instructors.

Too often, however, writers don't use parallel structure, which results in faulty parallelism. Faulty parallelism should be avoided.

Examples of faulty parallelism:

**Words**: In an attempt to get a piece of candy, the toddler tried begging, screaming, and tears.

**Phrases**: The jury heard the lawyers, debated the case, and the decision was to acquit.

**Clauses**: Motorcyclists have a high accident rate because they weave in and out of traffic, they speed too often, and often times other drivers don't see them.

A few other places to look for faulty parallelism

Think of coordinating conjunctions (FANBOYS) as an equal sign in math; the grammatical structure on one side should be the same as the grammatical structure on the other side.

Poor: Love and being married go together.Good: Love and marriage go together.Good: Being in love and being married go together.

In comparisons, *than* and *as* are also like an equal sign in math.

Poor: John Steinbeck is a better writer **than** me. Good: John Steinbeck is a better writer **than** I.

Poor: Mary's GPA is higher **than** Sams. Good: Mary's GPA is higher **than** Sam's.

#### Exercise

Identify and correct the faulty parallelism in the following sentences.

- 1. At El Camino College, vandalism can result in suspension or even being expelled from school.
- 2. In English class, students learn to appreciate great literature and analyzing sentence structure.
- 3. The English club members found the book distasteful, shocking, and they found it boring.
- 4. I enjoy going to museums and a pleasant visit with friends.
- 5. When on a date, I want to engage in good conversation, have wonderful food, and to listen to some music.
- 6. It is more difficult to dance ballet than dancing the tango.
- 7. Politicians should be judged on their words and what they do.
- 8. Having a tutor look over my writing is different than a teacher looking at it.
- 9. A good field hockey player has speed, power, and can control the ball well.
- 10. By English teacher is friendly, engaging, and a great source of information.

#### Misplaced Modifier

Modifiers are words, phrases, or clauses that describe or give more information about other words in a sentence.

Example: Working all night, I finally finished grading your essays.

*Working all night* is the modifier because it gives more information about *I*. Notice that the word being modified (*I*) immediately follows the modifier (*Working all night*). This close relationship is as it should be.

Misplaced modifiers create unnecessary confusion in writing.

Example: The young man drove the car in a clown suit.

In this sentence the modifier *in a clown suit* is too far removed from what it is intended to describe *the young man*. Consequently, it seems like the car is wearing a clown suit.

To fix, move the modifier close to what is being modified:

The young man in the clown suit drove the car.

#### Exercise

Rewrite the following sentences to correct the misplaced modifiers.

- 1. Flying overhead, I saw the Great Horned Owl.
- 2. One morning I shot an elephant in my pajamas. –Groucho Marx
- 3. The patient was referred to a psychologist with a few emotional issues.
- 4. Our neighbors, who meet for lunch occasionally ask us to go to their cabin.
- 5. I saw a parade on the way to my doctor's appointment.
- 6. I read about my cousin fighting an alligator in the newspaper.
- 7. We paddled to the island in our kayak which was covered with trees.
- 8. The tuxedo belongs to my father with the torn tail.
- 9. We saw a plethora of Capuchin monkeys on vacation in Costa Rica.
- 10. The runway model who had been strutting slowly began laughing.

# Dangling Modifier

Dangling modifiers are so named because what they are modifying isn't even in the sentence. Consequently, they dangle there, doing nothing.

To correct a dangling modifier, be sure to insert what is being described/ modified.

Example:

After partying all night, the trash was strewn everywhere.

*After partying all night* is the modifier. However, the person it is modifying is absent from the sentence. Consequently, this sentence makes it seem like the trash was partying all night.

Fixed: After partying all night, I woke to find the trash was strewn everywhere.

#### Exercise

- 1. While writing my essay, a mouse scurried across my desk.
- 2. Balancing on the high wire, the audience held their collective breath.
- 3. Running in the marathon, the police escort crashed his motorcycle.
- 4. After reading the magazine, the doorbell rang.
- 5. Falling off his bicycle, Brian's arm broke at the wrist.
- 6. While watching the Super Bowl, the television stopped working.
- 7. After saying farewell to his daughter, dad's eyes became teary.
- 8. When chasing the UPS truck, the dog's leash snapped in two.
- 9. Following this new procedure, our grading system will be easier.
- 10. Having jumped through the window, the glass shattered.

#### Subject/Verb Agreement

Subject-verb agreement occurs when subjects agree in number and person with each other. If the subject and verb do not agree, you'll likely see the symbol SV in the margin of your paper.

You always want your subjects to agree with their verbs as in the following examples:

The **butterfly migrates** thousands of miles in its lifetime. Explanation: Since *butterfly* is singular, a singular verb (*migrates*) must be used with it.

The **butterflies migrate** thousands of miles in their lifetime. Explanation: Since *butterflies* is plural, a plural verb (*migrate*) must be used.

An easy way to tell if you're using the correct verb is to substitute the appropriate pronoun for your subject. Substitute a singular pronoun like *she* or *it* and a plural pronoun like *they* when reading your sentences.

For the first sentence above, you would substitute *it* for *the butterfly* and try both verbs to see which fits best.

It **migrates** thousands of miles in its lifetime. It **migrate** thousands of miles in its lifetime. *Which sentence sounds better?* 

For the second example, you would substitute *they* for *the butterflies* since it is plural.

They migrates thousands of miles in their lifetime. They migrate thousands of miles in their lifetime.

Which seems correct?

Finding the subject is often the most difficult part of making sure your subject and verb agree.

Keep the following rules in mind when trying to figure out which verb to use.

#### Subjects Connected with And

If two subjects are connected with and, they are considered **plural** and will take a plural verb.

Example: The Empire State Building and the Brooklyn Bridge are in New York.

**Explanation**: Although *Empire State Building* and *Brooklyn Bridge* are both singular, because they are connected with *and*, they are considered plural and take a plural verb (*are*).



#### Subjects Connected with Or or Nor

If two subjects are connected with or or nor, the verb will match the closest subject.

**Example**: Either the puppies or the kitten is responsible for the mess in the kitchen.

**Explanation**: The two subjects are *puppies* and *kitten*. Because they are connected with *or*, the one closest to the verb (*kitten*) determines which verb to use (*kitten is*).

#### Words that are Always Singular

The following words are singular and take a singular verb.

"Body" Words	"One" Words	"Thing" Words	Others
nobody	someone	something	each
somebody	no one	everything	neither
anybody	one	anything	either
everybody	anyone	nothing	
	everyone		

Example: Everyone needs to understand his or her potential in life.

#### Words Between the Subject and the Verb

Ignore all the words between the subject and verb when determining agreement.

**Example**: The president of the company, who gave large contributions to the eity's needy, is being honored at the awards ceremony.

Explanation: *President* is the subject and the being verb *is* is the verb.

Tip: You won't find your subject in a prepositional phrase.

Example: The fastest recorded speed of all racehorses is 43 miles per hour.

**Explanation**: *Of all racehorses* is a prepositional phrase beginning with *of*. Consequently, you should not use *racehorses* to determine your verb.

# Grammar

#### Exercise

Circle the best verb for each sentence. Remember to cross out prepositional phrases and to look out for compound subjects connected with *or*, *nor*, or *and*.

- 1. Either the players on the team or the coach (is/are) going to have make a decision.
- 2. Kobe Bryant, together with his teammates, (present/presents) a formidable challenge to opponents.
- 3. There are a lot of good teams in the NBA. The Heat and The Celtics (are/is) two such teams.
- 4. The prospects for the team with the best players (look/looks) good.
- 5. Andy Murray and Novak Djokovic (play/plays) tennis.
- 6. Both Murray and Djokovic (want/wants) to be the best at their sport.
- 7. Agassi and Sampras (was/were) excellent tennis players.

8. The U.S. men's tennis field (is/are) thin these days, especially since Roddick retired in 2012.

- 9. Women's U.S. tennis (is/are) a different story; the Williams sisters (is/are) amazing.
- 10. Serena (win/won) the U.S. Open and Wimbledon in 2012.

# **Common Word Errors**

Some words sound alike, but are quite different in meaning. People often confuse one word for its sound-alike cousin. The following is a list of some common sound-alikes (homonyms) and their definitions. Also included are commonly confused words that are not homonyms.

Frequently Confused Words					
your: possessive pronoun	- equency confused in	you're: you are			
its: possessive pronoun		it's: it is or it has			
their: possessive pronoun	there: location	they're: they are			
whose: possessive pronoun		who's: who is			
where: location		were: past tense verb			
two: the number 2	to: toward	too: also			
		1			
and another always to be a	Commonly Confused We				
are: present, plural tense of to	be	our: possessive pronoun			
everyone: all people	father: Dad	every one: each one further: refers to extent of degree			
farther: physical distance knew: did know	latter. Dau	further: refers to extent of degree new: not used or old			
loose: not tight		lose: not win			
maybe: perhaps		may be: may happen			
passed: did pass		past: previous time			
threw: tossed		through: penetrated; completed			
	Confusing Words (v = Verb				
accept: to receive (V)		except: to exclude (V)			
advise: to recommend (V)		advice: a recommendation (N)			
affect: to produce an influence	effect: to cause (V)				
all ready: completely prepared		already: previously, before			
altogether: thoroughly, complet	-	all together: all in one place			
bear: to carry (V)	bear: animal (N)	bare: naked			
capital: main; city (N)		Capitol: the building in D.C. (N)			
desert: dry land (N)	flue illnoss (N)	dessert: after dinner treat (N)			
flew: did fly (V)	flu: illness (N)	flue: a chimney (N)			
hear: to listen (V)		here: a location (N)			
herd: a group of animals (N)		heard: did hear (V)			
hoarse: harsh (as in throat)		horse: the animal (N)			
lead: A metal (N)	lead: guide (V)	led: past tense of lead (V)			
patience: forbearance		patients: doctor's customers (N)			
quiet: silence		quite: completely, very			
serial		cereal: breakfast food (N)			

# Grammar

#### Exercise

Circle the correct word in parentheses.

- 1. My simple (advise, advice) is to figure out (whose, who's) the most gentle at giving (flew, flue, flu) shots.
- 2. While walking in the (desert, dessert), I fantasized about eating (desert, dessert). It also helped to imagine my belt being less (loose, lose).
- 3. (Where, Were) you with your (further, father, farther) last night? I was (here, hear) calling your name until my voice was (hoarse, horse).
- 4. (Its, It's) a wonderfully (quiet, quite) day in the neighborhood.
- 5. People waiting in line at the Department of Motor Vehicles should have some (patience, patients) because (there, their, they're) is no other way to get (passed, past) those long lines.
- 6. On the way to school, I saw a motorist drive (though, through, threw) (to, two, too) stop signs. Then he (though, through, threw) his cigarette out the window.
- 7. Never (accept, except) candy from a stranger.
- 8. (Their, They're, There) are people in the campground who (heard, herd) the (bare, bear) last (knight, night).
- 9. The rebounding economy will likely (affect, effect) you.
- 10. (Whose, Who's) turn is it to do the dishes?

# 4

# Mechanics & Punctuation

Italics/Quotations

Commas

Apostrophes

Colons

Semi-colons

Ellipses

Exclamations

Hyphens

Dashes

Brackets

Parentheses

### **Italics Versus Quotations**

Often times you'll be referencing other works in your writing. When you do, you have to be sure to use proper mechanics (italics or quotes) when you write the title.

Generally, italics are used for large works, names of vehicles, artwork,

Quotation marks are used for sections of works.

	Italics		"Quotation Marks"
Book The	Most Dangerous Animal	Chapter	"Predators, Prey, and Parasites'
Anthology	Prize Stories 1998	Short Story	"The Knife Thrower"
Newspaper	The Boston Globe	Article	"Red Sox Improving"
Magazine	Smithsonian	Article	"The Natural Beauty of Math"
Movie	Spiderman 2	Scene (DVD)*	"Otto Octavius"
T.V. Show	The Simpsons	Episode	"The Tell-Tale Bart"
Album/CD	Thriller	Song	"Billie Jean"
Website	CNN.com	Webpage	"CNNMoney"
Radio Program	This American Life	Episode	"Loopholes"
Play	Romeo and Juliet		
Artwork	The Thinker The Last Supper		
Air/space/watercr	aft USS Constitution		
Online Database	<b>Opposing Viewpoints</b>		
Foreign words	raison d'etre		
Larg	ger Item ———	$\rightarrow$	"Smaller Item"
	titles should be italicized, j	putting scene tit	les in quotation marks is not yet

#### Commas

Commas are the most frequently misused marks of punctuation.

#### The Magnificent Seven

Learn the following seven rules to prevent most common comma mistakes.

**Rule 1**: Use a comma before a coordinating conjunction joining independent clauses.

Independent clause,	for	independent clause.
	and	
	nor	
	but	
	or	
	yet	
	so	

**Tip:** A way to remember the coordinating conjunctions is the word **fanboys**. Example: Shemp was one of the Three Stooges, but he also had a solo career.

Rule 2: Use a comma to separate items in a series.

Word, word, and word.

Phrase, phrase, and phrase.

**Example**: The Three Stooges poked, slapped, and kicked. **Example**: In one film, Curly smacked Moe, bit a dog, and ate a car tire.

**Rule 3**: Use a comma in complete dates to separate the day of the month from the year and after the year.

Example: I met Moe Howard on November 12, 1973, in Hollywood.

(If the date is not complete, do not use a comma.)

Example: I met Moe Howard in November 1973 in Hollywood.

**Rule 4**: Use a comma between two adjectives if you can put *and* between the adjectives and if they can be reversed without changing the meaning.

**Examples**: The sly, patient fox waited for the hounds to leave. The song had a beautiful, sad melody.

Rule 5: Use a	a comma after introductory phrases, clauses, and words.		
Introductory phrase,			
Introductory	clause, independent clause.		
Introductory	word,		
Examples:	Between 1940 and 1970, they made over thirty short films. Because Moe and Shemp were brothers, their timing was great. However, the coliseum in Rome was used for multiple purposes. For example, spectators could watch hunters stalk animals imported from Africa.		
Rule 6: Use a Examples:	a comma to set off parenthetical elements (added information).		
	Beach Boulevard, which has too many cars, is dangerous to bicycle.		
	The USC and UCLA rivalry, which has been going on for generations, is overrated.		
	My brother's dream job, to become a potter, may happen one day.		
	I would, therefore, like to promote you to the next English level.		
<b>Rule 7</b> : Use a Examples:	a comma to separate quoted words from the rest of the sentence.		
<b>I</b>	Jefferson once wrote, "I cannot live without books."		
	"Life is not a problem to be solved, but a reality to be experienced," said Soren Kierkegaard.		
	"Failure," said Napolean Hill, "is nature's plan to prepare you for great responsibilities."		

Exercise Insert commas where appropriate.

Search Engine Marriage Fix

My wife whose name will remain anonymous and I were having a few typical marriage problems. For example we were verbally arguing about the simplest of things like how loud the television should be how the bed should be made and whether the toilet seat should be left up or down.

She being the proactive one of the two of us decided to get some professional help. After searching online she found a place that looked promising. I'm the type of guy who fixes his own problems so I didn't go with her. Although her mood improved with each passing session I'm not too sure it was helping our marriage.

True our verbal arguments stopped but that's because a different kind of argument took over. Anytime we would have a disagreement my wife would get physical with me. Occasional drop kicks to the shin elbows to the liver and backhands to the side of my head were all indications that something weird was happening. However I was a little too shocked to pursue the matter further. Truth be told I was a bit afraid.

As time wore on the marital classes were doing wonders for my wife. She looked great for she lost ten pounds in the first two weeks. Her self confidence was incredibly high and she was always in a positive mood. Well so long as we weren't disagreeing about something.

However as her marital sessions continued and my bruise count climbed I decided it was time to find out more about her marital classes. One rainy foggy night I asked if I could tag along. She took me to the place and it was then I realized what had happened. Rather than type *marital* into the search engine she had typed *martial*. She had been going to a martial arts class rather than a marital arts place. I said "Honey I think I have a better understanding of the last few months."

I soon joined the classes and both I and my wife who shall still remain anonymous learned that working out our aggression in a controlled environment was just what our marriage needed. Our marriage is now back on track and we are both enjoying our new found self-defense skills. Most importantly we learned not to use our skills unless we were being physically threatened. It's too bad that was the lesson of week ten as it could have saved me a lot of headache.

#### Apostrophes

A postrophes tend to give many students problems. Although there are a few other uses for the apostrophe, it is mainly used to form contractions and to show possession.

#### Contractions

In a contraction (two words combined as one) the apostrophe almost always is used to show that a letter or letters have been omitted. For example, the words *do not* can be replaced with the word *don't*. The apostrophe stands in place of the *o* in *not*. Without the apostrophe in the correct place, you will have a spelling error.

Think of a contraction as the result of two words having a head-on collision. When the two words collide, a letter or letters are ejected. The apostrophe is placed as a remembrance of those ejected letters.

The following chart is a list of common contractions and their meanings:

Contraction	Meaning	<b>Contraction</b>	Meaning
aren't	are not	she's	she is
can't	can not	she'll	she will
couldn't	could not	there's	there is
didn't	did not	they're	they are will not
don't	do not	won't	
he's	he is	we're	we are
I'll	I will	weren't	were not
I'm	I am	we've	we have
I've	I have	who's	who is
I'd	I had, I would	won't*	will not
isn't	is not	wouldn't	would not
let's	let us	you're	you are

\* The only contraction that doesn't follow the collision principle is won't.

**Note**: Some instructors ask that you not use contractions in academic writing. Be sure to ask your instructor her or his preference.

**P**ossessives are words used to show ownership or belonging. They, like contractions, are formed with the apostrophe. However, the apostrophe in possessive words does not stand for an omitted letter like it does in contractions.

An example of a possession is found in the following sentence: Example: Instructor Peppard's book covers only the basics.

The above sentence contains the possessive noun Peppard's. The 's in the word Peppard's indicates that the book belongs to Instructor Peppard.

There are two basic rules for forming the possessive case of nouns:

**Rule 1**: To show possession to a plural noun ending in s, add only an apostrophe after the s.

**Example**: The graduates' hats were thrown everywhere after the president announced their graduation.

**Explanation**: Whose hats were thrown about in the above example? The answer is the hats of all the graduates. Because graduates is a plural noun ending in s, all you need to do to show ownership is add an apostrophe (graduates').

**Rule 2**: To show possession for all other nouns, add 's. It does not matter whether the noun is singular or plural.

**Example**: The children's food covered the floor and walls of the kitchen.

**Explanation**: Although children is a plural noun, it does not end in "s." Therefore, to show possession, you have to use rule 2, which indicates you need to add 's to the word.

**Example**: Chris's plot to pass English 1A by buying essays off the internet was thwarted by Professor Johnson's use of the web site turnitin. com.

**Explanation**: "Chris" is a singular noun. To show possession, I need to apply rule 2, which indicates I need to add 's to the word.

**Example**: The string on Sara's yo-yo broke right in the middle of a complex trick.

**Explanation**: "Sara" is a singular noun. To show possession, I need to apply rule 2, which indicates I need to add 's to the word.

Keep in mind that some words are possessive **without the apostrophe**. These words are known as possessive pronouns.

my, mine its his her, hers your, yours our, ours their, theirs whose

The possessive pronouns listed above do not take an apostrophe to show possession. They show possession all by themselves. Please do not confuse these with their contraction semi-look alikes.

## Other Apostrophe Uses

1) To indicate numbers that have been omitted.

Example: I was born in '98.

Explanation: In this sentence the apostrophe represents the 19 in 1998.

2) To indicate slang or informal speech is being used.

Example: I kinda' want to build a wind generator.

Example: I love gangsta' rap!

Explanation: The words kinda and gangsta are informal (slang), so I use the apostrophe to acknowledge that.

3) To form the plural of some numbers or letters.

Example: Getting straight A's throughout high school is not easy.

This last use of the apostrophe is optional (some writers omit the apostrophe). Whether or not you choose to use the apostrophe in instances like this or not, stay consistent throughout your essay

#### Exercise

Add apostrophes where needed and remove apostrophes where not needed.

- 1. The television show *The Big Bang Theory* had it's premiere in 2007.
- 2. The show is about four geeky friends and their scientific theories. The show also focuses on the friends relationships.
- 3. Sheldons quirky character is frighteningly bright. He got straight As throughout college.
- 4. Sheldon is also incredibly weird; hes socially awkward.
- 5. The shows setting is Californias greater Los Angeles area.
- 6. The executive producers recipe for success seems to have worked.
- 7. The eclectic blend of geek culture and humor is my daughters favorite show. And shes not alone.
- 8. In 2009, the show won the Television Critics Associations award for best comedy series. In 2010 it also won the Peoples Choice Awards.
- 9. If your looking for a clever, fun show to watch, its all right there in *The Big Bang Theory*.
- 10. Im sure if you watch the show, youl'l find something thats funny. Maybe you'll even find you're inner geek!

#### Colons

Rule 1: Use a colon after an independent clause to introduce a list.

**Example**: There are three ways to ensure your success in this class: complete all assignments, heed your tutor's advice, and actively participate throughout the semester.

Rule 2: Use a colon after an independent clause before a quotation

**Example**: Mark Twain thought reading had great value: "A person who won't read has no advantage over one who can't read."

**Rule 3**: Use a colon between two independent clauses when the second clause explains the first clause.

**Example**: The recent drought in Australia has most people without water: riverbeds and aquifers are completely dry.

#### Semi-colons

**Rule 1**: Use a semicolon between two independent clauses that are closely related.

**Example**: The tide came in suddenly; the children were still building sand castles by the water's edge.

**Rule 2**: Use a semicolon between items in a series when the items contain commas.

**Example**: For my next vacation I plan on visiting Phoenix, Arizona; Houston, Texas; and Little Rock, Arkansas.

#### Ellipses

A n ellipsis is a set of three dots with spaces between them. An ellipsis is A space between them and the space of the spa

The New York Times film critic A.O. Scott writes of Lincoln:

"Some of the movie's virtues are, at first glance, modest ones, like those of its hero, who is pleased to present himself as a simple backwoods lawyer, even as his folksy mannerisms mask a formidable and cunning political mind. "

You may wish to use a piece of this quote in your paragraph. If you leave out anything, you must use an ellipsis to show what you left out.

#### Example 1:

"Some of the movie's virtues are. . . modest ones, like those of its hero, who is pleased to present himself as a simple backwoods lawyer, even as his folksy mannerisms mask a formidable and cunning political mind."

Explanation: Left out are the words "at first glance."

**Note**: If the ellipsis comes at the end of a sentence, there are four dots. One dot is the period; the other is the ellipsis.

#### Exclamations

Exclamation points are used at the end of sentences to show strong emotion For emphasis.

Examples: I can't believe what she did! That was the most incredible concert I've ever seen!

Don't overuse the exclamation point! It should be used rarely. Also, don't combine end punctuation marks as is done in the following: You did that!?!

#### Hyphens

yphens are used to join words or word parts to make your intended meaning clear.

**Rule 1**: Use a hyphen to join some compound words such as mother-inlaw and twenty-five. Let your dictionary be your guide.

**Rule 2**: Use a hyphen to create a single adjective before a noun.

**Example**: The well-known politician will be attending the funeral.

Rule 3: Use a hyphen between a prefix and a word that is capitalized.

Example: I went to a typical all-American high school.

#### Dashes

While a hyphen tends to join words together, a dash tends to separate them. Dashes are used rarely in formal writing.

To form a dash, use two hyphens. Thus, -- is the same as —. Your computer will likely join the two hyphens together for you.

Rule 1: Use a dash to show a sudden change in thought in a sentence.

**Example**: Recently—actually it was this morning—I drove my car onto a golf course.

**Rule 2**: Use a dash to set off a summary or an afterthought at the end of a sentence.

**Example**: Last month the ice cream store added a new flavor to its extensive menu—salty caramel.

#### Brackets

Rule 1: Use brackets around words you add to a quotation.

**Example**: After creating Microsoft, "Bill [Gates] became the world's wealthiest person."

**Rule 2**: Use [sic] in a quotation that has a spelling or grammar mistake. The sic means "seen in context" and tells your teacher that the error is not your fault.

**Example**: In an article on human mental health, Dr. Phil states, "people are much too good at lying when it comes to there [sic] relationships."

Note: You should not correct the error.

#### Parentheses

**Rule 1**: Use parentheses to set aside a part of the sentence that is an aside.

**Example**: It seemed to me that all three customers in front of me paid by check (as if I wasn't late enough already) only to make me even more late.

Rule 2: At the end of a sentence that contains a quote.

**Example**: Theodore Roosevelt is credited for saying, "The most important single ingredient in the formula of success is knowing how to get along with people" (33).

The number in parentheses is the page number where the quote was found.

# MLA Documentation

Overview

In-text Citations

Works Cited

Books

Periodicals

Newspapers

Interviews

Web Publications

Other Sources

Works Cited Page Sample

# **Using Outside Sources**

A t times you may want to get information from a book, magazine, or website and use it in your writing. This is a good idea, especially when you are trying to provide examples that help prove your thesis or one of your topic sentences.

When you do use information from an outside source (a source that is not you), you need to let your reader know that it did not come from you, and you need to indicate where it did come from.

If you use an outside source but don't properly show you used one, you have plagiarized.

Plagiarism is using someone else's ideas or words and passing them off as your own. It is a form of cheating that is taken seriously. Plagiarism is the result of both accidental and intentional misuse of outside sources.

To avoid plagiarism you'll need to present your outside sources in a format known as MLA, which stands for Modern Language Association.

MLA format requires you to do two things for every outside source you use:

- 1) Acknowledge the outside source within your essay. This is known as an in-text citation.
- 2) List the outside source in a specific way in a final page known as a works cited page.

#### **In-text Citations**

In-text citations come in two basic forms: a direct quote or a paraphrase.

**Direct Quotations:** A direct quote occurs when you use the exact wording of another source.

MLA requires you to show what you quoted within your essay in a certain way. The requirements are as follows:

- 1. Introduce the quote with your words. This introduction can be done with a signal phrase or by blending the quote into your sentence.
- 2. Use quotation marks around direct quotations.
- 3. Include the author's name and the page number where the quote was found.
- 4. Provide commentary after the quote to help the reader make sense of why the quote is in your essay.

Many instructors make use of a visual aid called the quote sandwich to help

101

students remember to include the three main MLA requirements when incorporating quotations.



#### **Example of Quote Sandwich**

An author examining admission practices at California's UC schools noted, "the assault on affirmative action could have significant longterm consequences for students rejected from prestigious universities" (Corwin 127). Corwin's insistence that affirmative action serves a vital purpose in the college admission process gives further evidence that affirmative action should be reinstituted.

#### **Introducing Quotes**

You should introduce a quotation with your words by using either a signal phrase or by blending the quotation into your sentence.

#### **A Signal Phrase**

A signal phrase sets up a quote.

#### Example:

According to Miles Corwin, "the assault on affirmative action could have significant long-term consequences for students rejected from prestigious universities" (127).

#### Useful signal phrase verbs:

Acknowledges	Claims	Denies	Implies	Refutes
Adds	Comments	Disputes	Insists	Rejects
Admits	Confirms	Emphasizes	Notes	Reports
Addresses	Contends	Endorses	Observes	Responds
Argues	Criticizes	Grants	Proposes	Suggests
Asserts	Declares	Illustrates	Reasons	Thinks
Believes				Writes

#### Using a Blended Quote

A blended quote is the result when quoted words or phrases are blended smoothly into your sentence. With a blended quote, the first word of the quote is not capitalized. Nor is there a comma that precedes it.

```
(CC)) BY-NC-SA
```

# **In-text** Citation

**Example**: In a study on perceptions of cheating, Emma Gross found there were clear "differences in professor-student expectations" (439).

#### **Parenthetical Citations**

The parentheses at the end of the sentence that contains a quote provides valuable information. It often contains the author's name and the page number where you found the quote.

Exception: If you use the author's name in the signal phrase, you should not put it in the parenthetical citation.

A few final things to keep in mind when you quote material:

► If your signal phrase is an independent clause, follow the clause with a colon.

**Example**: The narrator in Rebecca Harding-Davis' *Life in the Iron Mills* suggests the merits of Wolfe's self-reflections are limited: "He held up humanity in its grand total; showed the great world-cancer to his people" (49).

- ➤ You should indicate omitted portions of a quote with an ellipsis (. . . ). If a full sentence has been omitted, you should use four dots (. . . ).
- If you wish to change words to better match the quote with your signal phrase (a practice highly recommended), indicate the changed words with brackets. [changed word]
- ► When the quote you use takes up more than four lines within your essay, use block quote format. Be sure to introduce the block quote with a complete sentence followed by a colon as is done in the example below.

The narrator in Rebecca Harding-Davis' *Life in the Iron Mills* suggests the preacher's words truly reached their intended audience:

He held up humanity in its grand total; showed the great world-cancer to his people. Who could show it better? He was a Christian reformer; he had studied the age thoroughly; his outlook at man had been free, world-wide, over all time. His faith stood sublime upon the Rock of Ages; his fiery zeal guided vast schemes by which the gospel was to be preached to all nations. How did he preach it tonight? In burning, light-laden words he painted the incarnate Life, Love, the universal Man: words that became reality in the lives of these people,--that lived again in beautiful words and actions, trifling, but heroic. (49)

# MLA

#### Paraphrase

When you paraphrase, you take someone else's ideas or words and recast them in your own version, complete with your own words and sentence structure. When paraphrasing, you need to be careful to convey the full sense of the original work.

The best way to paraphrase is to read the original until you understand it thoroughly. Set aside the original for a little while, and then write down your version of the original. When finished, compare your version with the original to make sure they aren't too similar.

**Example**: Original: "the assault on affirmative action could have significant long-term consequences for students rejected from prestigious universities" (127).

**Paraphrase**: In his book *And Still We Rise*, Miles Corwin predicts enduring problems for minority students when affirmative action ends (127).

Note: Quotation marks are not needed. However, the author's name and the page number are still needed.

#### **Checklist for In-text Citations**

- $\Box$  Each quote is introduced with your own words.
- $\hfill\square$  Each introduction flows smoothly into the quote.
- □ Quotation marks are used wherever necessary.
- $\hfill\square$  Both the author and page number are identified.
- □ Commentary on the quote is included.

# Works Cited

## Works Cited

The works cited page is a separate page that you place at the end of your essay. It lists information about the outside sources you used in your essay. This page allows readers to find the original source.

- Entries should be listed in alphabetical order on your works cited page.
- Use double line spacing throughout.
- Use a hanging indent throughout.
- List only sources you actually used (directly or indirectly) in your essay

## Books

When citing books, you will need to follow the following format:

Author's last name, First name. *Book Title*. City of Publication: Publisher, Publication date. Type of source.

### A book with only one author:

Sharp, Adrienne. *The True Memoirs of Little K*. New York: Farrar, Straus and Giroux, 2010. Print.

### A book with two or three authors:

Bachmann, Susan, and Melinda Barth. Between Worlds: A Reader, Rhetoric, and Handbook. New York: Longman, 2012. Print.

### A book with more than three authors:

Akmajian, Adrian, et al. *Linguistics: An Introduction to Language and Communication*. Boston: MIT Press, 2001. Print.

### A work found in an anthology:

- Author of smaller work (last name first). "Smaller Work Title." *Larger Book Title*. Editor or author of larger book. City of Publication: Publisher, Publication Date. Page number of smaller work. Source.
- Crotwell, Dana. "The Work." *Proposing on the Brooklyn Bridge*. Ed. Ginny Lowe Connors. West Hartford: Grayson Books, 2003. 203. Print.

### Two or more books by the same author:

- Finch, Sheila. *Reading the Bones*. San Francisco: Tachyon Publications, 2003. Print.
- ---. The Guild of Xenolinguists. Urbana, II: Golden Gryphon Press, 2007. Print.

# MLA

## Periodicals (Magazines)

When citing a magazine, you will need to follow the following format:

Author of article (last name first). "Article Title." *Publication Title*. Date: pages. Source.

Shea, Neil. "Under Paris." *National Geographic*. February, 2011: 104-125. Print.

## Newspapers

Author of article (last name first). "Article title." *Publication Title*. Date: pages. Source.

Healy, Melissa. "Former NFL Players at Greater Risk of Fatal Brain Disease." Los Angeles Times. 6 September 2012: A1. Print.

## Interviews

Use the following format for interviews you have personally conducted:

Person being interviewed. Personal Interview. Date of interview.

Lew, Tom. Personal interview. 9 Sept. 2012.

## Web Publications

Ideally, all the items in the entry that follows will be found for your source.

Author/Editor. "Article Title." Website/Magazine/Book Title. Version/Edition Number. Publisher information. Publishing Date. Page Number(s). Medium of publication. Date of access.

If your source is missing any of the items, skip that item and proceed to the next. Use the following abbreviations if the items are not provided with your source.

n.p. indicates no publisher information is givenn.d. indicates no date of publication is givenn. pag. Indicates no page numbers are given

### Page on a Website:

Holt, S.A. "How to Start a Vermicomposting Bin." *eHow.* Demand Media, Inc., n.d. Web. 6 Sept. 2012.

# Works Cited

#### Ebscohost/Proquest/CQ Researcher Article

- Perroy, RyanSchiller, Leah. "Campus Vermicomposting with Community Partners." *Biocycle* 53.4 (2012): 29. *MasterFILE Premier*. Web. 6 Sept. 2012.
- Paterson, David A. "Growth for Clean Energy Industry." *Filipino Reporter*: 25. 2010. *ProQuest*. Web. 9 June 2013 .
- Clemmitt, Marcia. "Social Media Explosion." *CQ Researcher* 25 Jan. 2013: 81-104. Web. 9 June 2013.

### **JSTOR**

Guthrie, Chris. "Framing Frivolous Litigation: A Psychological Theory." *The* University of Chicago Law Review Vol. 67, No. 1 (Winter, 2000): 163-216. JSTOR. Web. 12 Jan. 2013.

#### **Email Interview**

- Person interviewed. "Subject Heading of email." Who the email is addressed to. Date of email.
- Hong, Lyman. "RE: Miltonic imagery of God." Message to author. 12 Sept. 2012.

#### **Image found on Internet**

- Artist. *Title of Work*. Date it was made. Place where it is currently housed. Website. Source. Date of access.
- Da Vinci, Leonardo. *Mona Lisa*. 1503-19. Musée du Louvre, Paris. Musée du Louvre. Web. 7 Sept. 2012.

#### Youtube Video

- Director, last name first. "Title of Clip." *YouTube*. Date of Release. Publication Medium. Date of access.
- Makropol. "Flash mob in the Copenhagen Metro. Copenhagen Phil playing Peer Gynt." *YouTube*. 3 May 2012. Web. 10 Sept. 2012.

### Other Sources

### Movie

Movie Title. Director. Performers. Studio. Date Released. Medium.

*The Godfather*. Dir. Francis Ford Coppola. Perf. Marlon Brando, Al Pacino, and James Caan. Paramount. 1972. DVD.

# MLA

	LastName page#
	Works Cited
	Akmajian, Adrian, et al. <i>Linguistics: An Introduction to Language and Communication</i> . Boston: MIT Press, 2001. Print.
	Bachmann, Susan, and Melinda Barth. <i>Between Worlds: A Reader, Rhetoric, and Handbook.</i> New York: Longman, 2012. Print.
ed page has	Crotwell, Dana. "The Work." Proposing on the Brooklyn Bridge. Ed. Ginny Lowe Connors.
's name and	West Hartford: Grayson Books, 2003. 203. Print.
Vorks Cited"	Da Vinci, Leonardo. <i>Mona Lisa</i> . 1503-19. Musée du Louvre, Paris. Musée du Louvre. Web. 7 Sept. 2012.
	Finch, Sheila. Reading the Bones. San Francisco: Tachyon Publications, 2003. Print.
ed in	The Guild of Xenolinguists. Urbana, II: Golden Gryphon Press, 2007. Print.
order e spacing	<i>The Godfather</i> . Dir. Francis Ford Coppola. Perf. Marlon Brando, Al Pacino, and James Caan. Paramount. 1972. DVD.
dent hout.	Holt, S.A. "How to Start a Vermicomposting Bin." <i>eHow</i> . Demand Media, Inc., n.d. Web. 6 Sept. 2012.
actually	Hong, Lyman. "RE: Miltonic imagery of God." Message to author. 12 Sept. 2012.
ssay	Lew, Tom. Personal interview. 9 Sept. 2012.
	Makropol. "Flash mob in the Copenhagen Metro. Copenhagen Phil playing Peer Gynt." <i>YouTube</i> . 3 May 2012. Web. 10 Sept. 2012.
	Perroy, RyanSchiller, Leah. "Campus Vermicomposting With Community Partners." <i>Biocycle</i> 53.4 (2012): 29. <i>MasterFILE Premier</i> . Web. 6 Sept. 2012.
	Sharp, Adrienne. The True Memoirs of Little K. New York: Farrar, Straus and Giroux. 2010. Print.

The works cite

► the author's pagination

► the title "W

▶ 1" margins

► entries liste alphabetical o

► double line throughout.

► hanging ind throug

► all sources used in the es

# MLA Exercises

### Exercise 1 Creating Signal Phrases

Practice integrating quotes smoothly into your text by mastering the signal phrase.

Remember, a signal phrase smoothly moves readers from your writing to the writing of another. Two handy but overused signal phrases are *according to* and *the author argues*. Rather than use these, try using a variety of verbs. The following list should prove useful:

acknowledges, adds, admits, affirms, agrees, argues, asserts, believes, claims, comments, compares, confirms, contends, declares, demonstrates, denies, describes, disputes, emphasizes, endorses, grants, hints, illustrates, implies, insists, notes, observes, offers, points out, reasons, refutes, rejects, reports, responds, suggests, thinks, writes

On a separate piece of paper, create a signal phrase for each of the following quotes. Be sure your signal phrase smoothly leads into the quoted material.

1. "Courage is going from failure to failure without losing enthusiasm." –Winston Churchill p.8

2. "One has not only a legal, but a moral responsibility to obey just laws. Conversely, one has a moral responsibility to disobey unjust laws." –Marin Luther King Jr. from "Letter from Birmingham Jail" p.4

3. "The notion of banning frivolous lawsuits is antithetical to the Constitution. If anything, more people should be exercising their right to sue people." –Ivanna Soo from The law firm of Dewee, Cheetem, and Howe p.666

4. "To get the economy back on top, the government should provide \$50,000 no-interest loans to each small business." –Dasha Chekov p.12

5. Animals kept in zoos should be released into the wild because it is analogous to torture to keep them imprisoned in such unnatural environments." –Turner Luce p.45



### Exercise 2 Creating a Works Cited Page

Suppose you have just completed an essay on superheroes. Create a works cited page for the following sources which you have used in your essay. If you have access to a computer, use it for this exercise. Don't forget to title your page and place the entries in alphabetical order.

1. The following article was found by using El Camino's online database, EBSCOhost MasterFILE Premier on February 15, 2012. "Can the Hulk Kick Batman's Butt?" Found in Fast Company magazine. Author, Mark Harris. Date published July 2012. Issue 167, pages 96-101.

2. The following source is from a page on a website. The page is titled "The Ultimate Superhero Quiz." The author is unknown. The website is HowStuffWorks. Use today's date for the date of access. The publisher is HowStuffWorks, Inc.

3. The following article was found by using El Camino's online database, EBSCOhost MasterFILE Premier on February 17, 2012. "What about Wonder Woman?" Found in Entertainment Weekly magazine. Author Benjamin Svetkey. Date published 26 November, 2010. Issue 1130, pages 42-46.

4. Today you unearthed a video of mythologist Joseph Campbell on YouTube. It is titled "Joseph Campbell—Myth as the Mirror for the Ego" and was uploaded by the Campbell Foundation on August 26, 2010.

5. The following article was found by using El Camino's online database JSTOR two days ago. Jeffrey Brown wrote the article "Comic Book Masculinity and the New Black Superhero" published in African American Review Vol. 33, No. 1 (Spring, 1999), pp. 25-42.

### Exercise 3 Practicing Paraphrasing

Directions: Paraphrase each quote from exercise 1 (Creating Signal Phrases).

# Writing the College Essay

# Appendix A: Transition Words

T ransition words help you smoothly move from one point to the next. The following is a list of transition words you may find useful as you write.

Relationship	Transitional Words	
Addition	also, in addition, too, moreover, and, besides, furthermore, equally important, then, finally	
Example	for example, for instance, thus, as an illustration, namely, specifically, for one thing, in this case	
Comparison	in addition, furthermore, again, plus, like, likewise, similarly, as well as, by the same token	
Contrast	however, conversely, in contrast, nevertheless, on the other hand, still, yet, but, nonetheless	
Result	as a result, therefore, thus, so, accordingly	
Concession	certainly, granted, unarguably, of course, to be sure	
Time	first, second, third, next, afterwards, finally, before, soon, later, meanwhile, simultaneously, immediately, subsequently, currently	
Direction	there, here, beyond, in the distance, opposite, to the left, to the right, under, over, opposite	
Summary	in conclusion, in short, hence, finally, in brief	

## Appendix B: Sentence Combining

It's a good idea to make sure your writing exhibits sentence variety.

Although there are many ways to combine sentences, the four patterns to the right will serve you well.

Go through your essay and consider changing a few of your sentences to add variety.

Pay particular attention to punctuation!

	ern #1: Coordinati	
Independent clause	,for	independent clause.
Independent clause	, and	independent clause.
Independent clause	, nor	independent clause.
Independent clause	, but	independent clause.
Independent clause	,0r	independent clause.
Independent clause	, yet	independent clause.
Independent clause	, SO	independent clause.
Pattern #	<b>#2: Conjunctive A</b>	dverbs
Independent clause	; consequently,	independent clause.
Independent clause	; furthermore,	independent clause.
Independent clause	; however,	independent clause.
Independent clause	; in fact,	independent clause.
Independent clause	; moreover,	independent clause.
Independent clause	; nevertheless,	independent clause.
Independent clause	; then,	independent clause.
Independent clause	; therefore,	independent clause.
Independent clause	; similarly	independent clause.
Independent clause	; subsequently,	independent clause.
Pattern #3: S	Subordinating Co	njunctions
Independent clause	after	finish dependent clause.
Independent clause	although	finish dependent clause.
Independent clause	as	finish dependent clause.
Independent clause	because	finish dependent clause.
Independent clause	before	finish dependent clause.
Independent clause	if	finish dependent clause.
Independent clause	since	finish dependent clause.
Independent clause	unless	finish dependent clause.
Independent clause	until	finish dependent clause.
Independent clause	whereas	finish dependent clause.
Pattern #4: S	Subordinating Co	njunctions
While (finish dependent clause)	,	independent clause.
When (finish dependent clause)	,	independent clause.
Because (finish dependent clause)	,	independent clause.
Although (finish dependent clause)	,	independent clause.
If (finish dependent clause)	,	independent clause.
After (finish dependent clause)		independent clause.

## Appendix C: Active Verb List

relay

accept access address affect allow analyze appeal argue ascertain assert assume avoid cite claim clarify compel conceal concur confine confirm connect consider contain contribute convey create debate decide defend define delve derive detail determine develop

discover discuss dispute dissect distinguish divide divulge document elaborate emerge emphasize establish exhibit experience explain explore exploit express find focus follow form formulate gather grant guide highlight hold hypothesize identify illuminate illustrate imagine imply

differ

include incorporate indicate infer intend involve justify observe overestimate persuade place ponder portray predict prevent proclaim produce proffer promote prompt propose protest provide qualify question realize reassure recognize recommend record refer reflect regard reject relate

remain remark repeat report resolve resist respond reveal review seek show simplify specify speculate submit support surmise test theorize transform transpose underestimate underline underscore undertake validate value verify vindicate weigh wonder

Consider using these active verbs where appropriate in your writing.

## Appendix D: Editing and Proofreading Checklists

## **Revising and Editing Checklist**

- $\Box$  I have given my essay a creative title.
- □ My thesis has a clear subject and a clear opinion about that subject.
- D My intro paragraph has enough background information.
- □ I have several body paragraphs that support my thesis.
- □ Each body paragraph has a topic sentence that relates directly to my thesis.
- $\Box$  I have ample details in each body paragraph that help prove the topic sentence.
- □ All of my sentences in each body paragraph relate directly to the topic sentence.
- □ My sentences are concise.
- □ I have used a consistent tone throughout the essay
- □ My word choice is appropriate to my audience
- □ My essay follows a logical order
- □ I have used transition words where appropriate throughout my essay.
- □ I have a concluding paragraph that sums up my essay.

## **Proofreading Checklist**

- $\hfill\square$  I have used the spell and grammar check feature on my computer.
- $\hfill\square$  I have also checked for spelling and grammar errors on my own.
- □ I have spelled out words rather than abbreviated them.
- □ I have made sure my subjects and verbs agree in number.
- □ I have corrected any commonly confused words (their/there/they're).
- □ I have checked for run-ons, comma-splices, and fragments.
- □ I have checked for proper capitalization.
- $\hfill\square$  I have checked for other punctuation errors.
- □ I have followed MLA format.
- □ This essay represents my best writing.

# Index

# Index

### A

Active Reading 43 Adjectives 60 Adverbs 61 Apostrophes contractions 92 with numbers 94 with slang 94

### B

Brackets 99 Brainstorming 11

### С

Character 43 Classroom Etiquette 4 Clauses 62 Combining 63 Clustering 12 Commas with coordinate adjectives 89 with dates 89 with independent clauses 89 with introductory material 90 with items in a series 89 with parenthetical material 90 with quotations 90 Comma-splice 71 Commonly Confused Words 85 Comparison/Contrast Essay 35 Complex Sentence 64 Conflict 43 Confused Words 85 Contractions 92 Cornell Notes 5

Dangling Modifier 81 Dashes 98 Description Essay 32

### E

Editing and Revising 16 Checklist 17, 114 Essay Comparison/Contrast Essay 35 Description 32 Literary Analysis 43 Narration 28 Persuasion 39 Exclamations 97

### F

Fragment 66 Freewriting 11

### Η

Hyphens 98

### Ι

Italics 88

### L Literary Analysis Essay 43

### Μ

Misplaced Modifier 80 MLA 101 In-text Citations 101 Works Cited 105 Books 105 Movies 107 Newspapers 106 Periodicals 106 Web Publications 106 Modifiers Dangling 81 Misplaced 80

#### Ν

Narration 28 Notetaking 5 Nouns as subjects 55 Common 55 Proper 55

### 0

Outline 14 Outlining 13

### P

Paragraph Body 26 Concluding Paragraph 27 Introductory 24 Parallelism 78 Parentheses 99 Persuasion Essay 39 Phrases 62 Possessives Pronouns 58 Prewriting Techniques 11 Brainstorming 11 Clustering 12 Freewriting 11 Outlining 13 Questioning 11 Primary Source 43 Pronoun Antecedent Agreement 74 Reference 76 Pronouns Demonstrative 58 Object 56 Possessive 58 Reflexive 58 Relative 57

115

# Index

Subject 56 Proofreading 16 Proofreading Checklist 17, 114

### Q

Questioning 11 Quotation Marks for citations 101 versus Italics 88

#### R

Reading Strategies 6 Revising and Editing 16 Checklist 17, 114 Run-on 68

### S

Secondary Source 43 Semi-colons 96 Sentence Combining 112 Complex 64 Compound 63 Variety 112 Setting 43 Subject/Verb Agreement 82

### Т

Theme 43 Thesis Statement 24 Tone 43 Transition Words 111

### V

Verbs Action 49 Active Verb List 113 Advanced Tenses 52 Consistent Tense 52 Helping 50 Irregular 50 Linking 49 Passive 54 State of Being 49

### W

Works Cited 105 Writing Center 7